

## BASKETBALL 219.464.69. 1009 Union 1009 Union

#### 2009-2010 CRUSADER SCHEDULE DATE **OPPONENT** TIME RESULT 4 p.m. L 88-83 Nov. 1 Indianapolis ! at Ball State L 88-78 Nov. 13 6 p.m. Nov. 15 at #6/4 North Carolina 3 p.m. L 88-77 Nov. 19 **IU-South Bend** 7:05 p.m. W 78-56 Nov. 22 at #2/2 Michigan State # L 90-60 11 a.m. Nov. 27 W 97-89 at Georgia Southern # 6:30 p.m. Nov. 28 vs. Troy # 2 p.m. L 80-64 Nov. 29 vs. Arkansas-Fort Smith # noon W 86-74 Dec. 5 at #23/20 Butler \* L 84-67 6 p.m. Dec. 9 at #5/5 Purdue 6 p.m. L 86-62 Dec. 12 W 81-49 Toledo 2 p.m. Concordia (Wis.) W 83-57 Dec. 19 7:05 p.m. Dec. 22 at IPFW 6 p.m. L 75-72 Dec. 27 at Akron 1 p.m. L 77-57 Dec. 31 Milwaukee \* 7:05 p.m. W 55-54 Jan. 2 Green Bay \* 7:05 p.m. L 64-58 Jan. 8 at Detroit \* 6 p.m. L 77-67 Jan. 10 at Wright State \* 3 p.m. L 59-57 Ian. 14 Youngstown State \* 7:05 p.m. W 70-66 Jan. 16 Cleveland State \* 1 p.m. W 78-71 at UIC \* Jan. 21 7 p.m. Jan. 23 at Loyola \* 3 p.m. at Milwaukee \* Jan. 29 7 p.m. Jan. 31 at Green Bay \* 1 p.m. Feb. 4 Wright State \* 7:05 p.m. Detroit \* Feb. 6 1 p.m. UIC\* 7:05 p.m. Feb. 8 Feb. 11 at Cleveland State \* 6 p.m. 6:05 p.m. Feb. 13 at Youngstown State \* Feb. 17 Lovola \* 7:05 p.m. TBA at TBA (BracketBusters) Feb. 20 Feb. 26 Butler \* 8 p.m. Mar. 2-9 at Horizon League Championships All times Central. Home games in bold and played at Athletics-Recreation Center.

! - indicates exhibition game # - at Legends Classic (Campus sites/Statesboro, Ga.) \* - indicates Horizon League game

#### 2009-2010 CRUSADER ROSTER

#	Name	Pos.	Ht.	Wt.	Yr.	Hometown/High School [Prev. School]						
1	Michael Rogers	G	6'6"	215	Jr.	Kingston, Jamaica/Redemption [NY] Christian						
3	Hrvoje Vucic	С	7'1"	220	Fr.	Split, Croatia/Faust Vrancic						
4	Cory Johnson	F	6'7"	225	R-Jr.	Duluth, Minn./Duluth East (Iowa State)						
5	Cameron Witt	F	6'9"	215	So.	Launceston, Tasmania, Australia/Launceston						
10	Brandon McPherson	G	6'1"	210	R-Sr.	Indianapolis, Ind./Lawrence North						
11	Nick Shelton	G	5'11"	150	So.	Frankenmuth, Mich./Frankenmuth						
14	Howard Little	G	6'3''	205	Jr.	Chicago, Ill./Stoneridge [Calif.] School						
15	Erik Buggs	G	5'10"	155	So.	Memphis, Tenn./Mitchell						
20	Tommy Kurth	G	6'1"	175	Fr.	Osceola, Ind./Penn						
23	Matt Kenney	G	6'3''	205	Fr.	Mooresville, Ind./Mooresville						
32	Brandon Wood	G	6'2''	190	R-So.	Kokomo, Ind./Kokomo (Highland C.C./Southern Ill.)						
33	Chris Halvorsen	F	6'8''	190	Fr.	St. Paul, Minn./Henry Sibley						
42	Milos Milosevic	F	6'7"	235	So.	Bar, Montenegro/Oakmont [Calif.] H.S. (Yuba College)						
45	Ryan Broekhoff	G	6'6''	185	Fr.	Frankston, Victoria, Australia/Australian Institute of Sport						
He	ead Coach: Homer Drew	v (Willia	n Jewell '	66) - 21	st season	at Valpo (610-409 overall; 341-287 at Valpo)						
	Associate I	Head C	loach: B	ryce I	Drew (V	Valparaiso '98) - 5 <sup>th</sup> season						
	Assistant	Coache	s: Luke	Gore	(Bethe	l [Tenn.] '01) - 8 <sup>th</sup> season;						
		Chris	Sparks	(Valpa	araiso '(	00) - 3 <sup>rd</sup> season						
	Student	Assista	nt: <b>Jake</b>	Dieb	ler (Val	paraiso '09) - 1 <sup>st</sup> season						
	Graduate	Assista	nt: Dan	Hartf	Graduate Assistant: Dan Hartfield (Green Bay '09) - 1st season							

#### CRUSADER GAME NOTES Valparaiso at UIC

Thursday, January 21, 2010 - 7 p.m.

Men's Basketball Contact: Aaron Leavitt Aaron.Leavitt@valpo.edu 219.464.6953 (phone) \* 219.464.5762 (fax) 1009 Union Street \* Valparaiso, IN \* 46383 www.valpoathletics.com

**The Matchup:** Valparaiso (8-11, 3-4 Horizon) looks to extend its winning streak to three games on Thursday evening as the Crusaders take the first of two trips in a three-day span to Chicago to face off against UIC (5-12, 1-6 Horizon).

Last Time Out: Valparaiso used an 11-0 run midway through the first half to take the lead for good, never letting ClevelandState get closer than three points in the second stanza in a 78-71 victory at the ARC Saturday afternoon in the HLN Game of the Week. Senior guard Brandon McPherson scored his 1,000th career point to cap the run, becoming the 29th player in Valpo history to reach the milestone. Four Crusaders finished the game in double figures in the scoring column, led by McPherson, who hit 8-of-11 from the floor for a game-high 22 points, his second straight 20+ scoring effort. Brandon Wood added 17 points, while Cory Johnson finished with 15 points. Ryan Broekhoff came up with an outstanding effort off the bench, going for 13 points, a team-high eight rebounds, three assists and three blocks in 23 minutes of action.


**Series History:** UIC holds a 29-10 edge in the all-time series over the Crusaders, including a 16-1 advantage in Chicago, where the only Valpo win came on Feb. 6, 1993, a 101-94 double-overtime triumph. In the two teams' last meeting, the Crusaders were unable to outgun the Flames, falling 83-76 at the ARC on Feb. 15, 2009. Valpo led by as many as nine in the second half and was still up three with 2:40 to play after a Jake Diebler 3-pointer, but UIC ended the game on a 10-0 run. Diebler hit six triples to score 18 points, while Urule Igbavboa scored 20 to go with seven rebounds and Michael Rogers added 19 points. Robo Kreps and Josh Mayo tied for game-high honors with 25 points apiece.

Following the Crusaders: Thursday's game, as always, can be heard live on the Valpo Sports Radio Network (WAKE, 1500 AM, Valparaiso; WEFM, 95.9 FM, Michigan City). Veteran broadcaster Todd Ickow returns for his 19th season on play-by-play for the Crusaders, while Valpo alumnus Andy Viano will handle the color commentary. Video for the game will be available through the Horizon League Network, while links for VSRN audio, video and live statistics can be found at www.valpoathletics.com.

#### SPORTS MEDIA RELATIONS

Requests to cover home games should be made through Aaron Leavitt, Associate Director of Sports Media Relations, by contacting 219-464-6953. Seating is available courtside at the ARC for working media. Media guides, game notes and statistics from both schools will be available to working media.

During the week, all player and coach interview requests should be directed to Aaron Leavitt. Media planning to attend practice should call ahead to Leavitt to confirm practice time. Game-day interviews prior to the match are not permitted. Coach Drew and requested players, as well as requested visiting personnel, will be available following the game.



#### CRUSADER GAME NOTES Valparaiso at UIC

Thursday, January 21, 2010 - 7 p.m. Men's Basketball Contact: Aaron Leavitt

Men's Basketobal Contal: Aaron Leavil Aaron.Leavitt@valpo.edu 219.464.6953 (phone) \* 219.464.5762 (fax) 1009 Union Street \* Valparaiso, IN \* 46383 nnnv:ralpoathletics.com

HORIZON LEAGUE STANDINGS (as of Jan. 20)

(	,
HL	OVR
7-0	14-4
6-2	14-6
5-3	12-7
4-4	11-8
3-4	7-12
3-4	12-5
3-4	11-8
3-4	8-11
2-6	7-10
1-6	5-12
	7-0 6-2 5-3 4-4 3-4 3-4 3-4 <b>3-4</b> <b>3-4</b> <b>3-4</b> <b>3-4</b> <b>3-4</b> <b>3-4</b> <b>3-4</b> <b>3-4</b> <b>3-4</b> <b>3-4</b>

#### SCHEDULE

Thursday, January 21 \*Butler at Loyola, 7 p.m. \*Valparaiso at UIC, 7 p.m.

Friday, January 22 \*Green Bay at Cleveland State, 6 p.m. \*Milwaukee at Youngstown State, 6 p.m.

> Saturday, January 23 \*Butler at UIC, 1 p.m. \*Wright State at Detroit, 1 p.m. \*Valparaiso at Loyola, 3 p.m.

Sunday, January 24 \*Green Bay at Youngstown State, 1 p.m. \*Milwaukee at Cleveland State, 1 p.m.

Wednesday, January 27 North Carolina Central at Youngstown State, 6 p.m.

> Thursday, January 28 \*Loyola at Detroit, 6 p.m. \*UIC at Wright State, 6:30 p.m.

Hoping to Reverse the Trend: The Crusaders are hoping that the momentum they carry into this weekend from the pair of wins last weekend helps reverse their lack of success in Chicago over the years. Valpo is just a combined 3-30 against UIC and Loyola on their home courts in program history, with the aforementioned double-overtime victory over UIC in 1993 its only road win over the Flames. The Crusaders are just 2-14 at Loyola as well, and the last win came 35 years ago, a 69-60 triumph on Feb. 3, 1975.
 HORIZON LEAGUE STATISTICS (as of Jan. 20)
 SCORING PPG
 Brandon Wood - Valpo
 Rahmon Fletcher - UWGB
 Norris Cole - CSU
 Gordon Hayward - Butler
 Corre Lineme Vilon

**Connecting From Downtown:** The Crusaders have been by far the Horizon League's best 3-point shooting team in league play thus far. Valpo has connected on 50-of-118 (42.4%) attempts from behind the arc through seven league games, nearly two percentage points better than second-place Butler and seven percentage points above third-place Green Bay. In fact, Valpo has made two more 3pointers than its opponents in league play (50-48) despite taking 31 fewer attempts (118-149).

**Pick Up the Pace:** After playing a much slower pace through their first five league games than they did in the non-league slate (61.6 possessions/game vs. 70.4 possessions/game), the Crusaders averaged 67.0 possessions/game in their two victories last week. Combined with stellar shooting performances, Valpo utilized the higher number of possessions to average 74.0 points/game for the weekend. The Crusaders also scored 70+ points in back-to-back games for the first time since Dec. 12-22, when they scored at least 70 in three straight against Toledo, Concordia and IPFW.

**Explosive Scoring Performances:** Last weekend saw Brandor McPherson posted a pair of 20+ scoring games in the Crusaders two victories, continuing a season-long trend of Valpo's top-three scorers putting up big numbers. McPherson (4), Cory Johnson (5) and Brandon Wood (9) have combined for 18 outings of 20 o more points this season, already more 20+ point games than the Crusaders have had in a single season since 2005-2006. That yea saw Valpo players combine for 23 performances of 20 or more points, led by 15 such games from Dan Oppland.

vins		UE
over	STATISTICS (as of Jar	n. 20)
ola	SCORING	PPG
ned	1. Brandon Wood - Valpo	18.9
over	2. Rahmon Fletcher - UWGB	17.2
the	3. Norris Cole - CSU	15.9
	4. Gordon Hayward - Butler	15.8
	5. Cory Johnson - Valpo	15.7
far	REBOUNDING	RPG
olay	1. Andy Polka - Loyola	9.1
om	2. Eli Holman - Detroit	8.8
	3. Gordon Hayward - Butler	8.4
age	4. Randy Berry - UWGB	7.5
ints	5. Jeremy Buttell - UIC	6.9
e 3-	ASSISTS	APG
ting	1. Courtney Stanley - Loyola	4.4
	2. Bryquis Perine - UWGB	4.3
	3. Ricky Franklin - UWM	4.0
ugh	4. Woody Payne - Detroit	3.4
late	Andy Polka - Loyola	3.4
ad-	FIELD GOAL PCT.	FG%
eek.	1. Eli Holman - Detroit	.615
CIX.	2 Com Istan IV I	
	2. Cory Johnson - Valpo	.570
the	3. Brandon Wood - Valpo	.484
the for	<ul><li>3. Brandon Wood - Valpo</li><li>4. Sirlester Martin - YSU</li></ul>	<b>.484</b> .481
the for -to-	3. Brandon Wood - Valpo	.484
the for -to- ored	<ul><li>3. Brandon Wood - Valpo</li><li>4. Sirlester Martin - YSU</li></ul>	<b>.484</b> .481
the for -to-	<ol> <li>Brandon Wood - Valpo</li> <li>Sirlester Martin - YSU</li> <li>Vaughn Duggins - WSU</li> </ol>	<b>.484</b> .481 .478
the for -to- red W.	<ol> <li>Brandon Wood - Valpo</li> <li>Sirlester Martin - YSU</li> <li>Vaughn Duggins - WSU</li> <li>THREE-POINT PCT.</li> <li>Seth Evans - UWGB</li> </ol>	<b>.484</b> .481 .478 <b>3PT%</b>
the for -to- red W.	<ol> <li>Brandon Wood - Valpo</li> <li>Sirlester Martin - YSU</li> <li>Vaughn Duggins - WSU</li> <li>THREE-POINT PCT.</li> </ol>	<b>.484</b> .481 .478 <b>3PT%</b> .463
the for -to- red W.	<ol> <li>Brandon Wood - Valpo</li> <li>Sirlester Martin - YSU</li> <li>Vaughn Duggins - WSU</li> <li>THREE-POINT PCT.</li> <li>Seth Evans - UWGB</li> <li>Geoff McCammon - Loyola</li> </ol>	<b>.484</b> .481 .478 <b>3PT%</b> .463 .458
the for -to- red W.	<ol> <li>Brandon Wood - Valpo</li> <li>Sirlester Martin - YSU</li> <li>Vaughn Duggins - WSU</li> <li>THREE-POINT PCT.</li> <li>Seth Evans - UWGB</li> <li>Geoff McCammon - Loyola</li> <li>Brandon Wood - Valpo</li> </ol>	.484 .481 .478 <b>3PT%</b> .463 .458 .458 .451
the for -to- red W. don ers'	<ol> <li>Brandon Wood - Valpo</li> <li>Sirlester Martin - YSU</li> <li>Vaughn Duggins - WSU</li> <li>THREE-POINT PCT.</li> <li>Seth Evans - UWGB</li> <li>Geoff McCammon - Loyola</li> <li>Brandon Wood - Valpo</li> <li>Brandon McPherson - Valpo</li> </ol>	.484 .481 .478 <b>3PT%</b> .463 .458 .451 .440
the for -to- red W. don ers' uree	<ol> <li>Brandon Wood - Valpo</li> <li>Sirlester Martin - YSU</li> <li>Vaughn Duggins - WSU</li> <li>THREE-POINT PCT.</li> <li>Seth Evans - UWGB</li> <li>Geoff McCammon - Loyola</li> <li>Brandon Wood - Valpo</li> <li>Brandon McPherson - Valpo</li> <li>Two tied at</li> </ol>	.484 .481 .478 <b>3PT%</b> .463 .458 .451 .440 .429
the for -to- ored W. don ers' nree son	<ol> <li>Brandon Wood - Valpo</li> <li>Sirlester Martin - YSU</li> <li>Vaughn Duggins - WSU</li> <li>THREE-POINT PCT.</li> <li>Seth Evans - UWGB</li> <li>Geoff McCammon - Loyola</li> <li>Brandon Wood - Valpo</li> <li>Brandon McPherson - Valpo</li> <li>Two tied at</li> <li>FREE THROW PCT.</li> </ol>	.484 .481 .478 <b>3PT%</b> .463 .458 .451 .440 .429 <b>FT%</b>
the for -to- red TW. don ers' nree son ) or	<ol> <li>Brandon Wood - Valpo</li> <li>Sirlester Martin - YSU</li> <li>Vaughn Duggins - WSU</li> <li>THREE-POINT PCT.</li> <li>Seth Evans - UWGB</li> <li>Geoff McCammon - Loyola</li> <li>Brandon Wood - Valpo</li> <li>Brandon McPherson - Valpo</li> <li>Two tied at</li> <li>FREE THROW PCT.</li> <li>Troy Tabler - WSU</li> <li>Robo Kreps - UIC</li> <li>Jeremy Montgomery - CSU</li> </ol>	.484 .481 .478 <b>3PT%</b> .463 .458 .451 .440 .429 <b>FT%</b> .918
the for -to- red W. don ers' nree son 0 or the year	<ol> <li>Brandon Wood - Valpo</li> <li>Sirlester Martin - YSU</li> <li>Vaughn Duggins - WSU</li> <li>THREE-POINT PCT.</li> <li>Seth Evans - UWGB</li> <li>Geoff McCammon - Loyola</li> <li>Brandon Wood - Valpo</li> <li>Brandon McPherson - Valpo</li> <li>Two tied at</li> <li>FREE THROW PCT.</li> <li>Troy Tabler - WSU</li> <li>Robo Kreps - UIC</li> <li>Jeremy Montgomery - CSU</li> <li>Gordon Hayward - Butler</li> </ol>	.484 .481 .478 <b>3PT%</b> .463 .458 .451 .440 .429 <b>FT%</b> .918 .906 .870 .832
the for -to- red W. don ers' nree son ) or the	<ol> <li>Brandon Wood - Valpo</li> <li>Sirlester Martin - YSU</li> <li>Vaughn Duggins - WSU</li> <li>THREE-POINT PCT.</li> <li>Seth Evans - UWGB</li> <li>Geoff McCammon - Loyola</li> <li>Brandon Wood - Valpo</li> <li>Brandon McPherson - Valpo</li> <li>Two tied at</li> <li>FREE THROW PCT.</li> <li>Troy Tabler - WSU</li> <li>Robo Kreps - UIC</li> <li>Jeremy Montgomery - CSU</li> </ol>	.484 .481 .478 <b>3PT%</b> .463 .458 .451 .440 .429 <b>FT%</b> .918 .906 .870

HEAD COACH HOMER DREW


sion I ranks in the late 1970's, the Crusaders have had a number of players who could fill up the scoring column. Names like Lubos Barton, David Redmon, Casey Schmidt, Tracy Gipson, Raitis Grafs, Dan Oppland and of course Bryce Drew reside atop the Crusaders' career points and points per game charts. None of them, however, have scored as many points in a single game as Brandon Wood did Nov. 27 at Georgia Southern. Wood connected on 13-of-18 from the floor, including three 3-pointers, and 10of-12 from the foul line to score a Valpo Division I record 39 points, also setting a new Legends Classic single-game scoring mark.

Tri-Captains: Head coach Homer Drew has appointed a trio of Crusaders to serve as captains for the 2009-2010 season. Fifth-year senior Brandon McPherson, redshirt-junior Cory Johnson and junior Howard Little will represent the Crusaders in that capacity this year. For McPherson, it is the fourth straight season he has been tabbed a captain.

Division I Scoring Record: Since Valparaiso made its move to the Divi-

# Drew ranks seventh among active Division I head coaches in career victories with 602 wins; a number which places him 32nd all-time among coaches with at least 10 years of Division I coaching experience. Drew surpassed the 600-win milestone for his career during the 2008-09 campaign with a 71-47 victory over Loyola on Feb. 13, 2009. He also coached his 1,000th game overall as a head coach in Valpo's

also coached his 1,000th game overall as a head coach in Valpo's Horizon League Championship matchup with Wright State last year.



#### **CRUSADER GAME NOTES** Valparaiso at UIC Thursday, January 21, 2010 - 7 p.m.

Men's Basketball Contact: Aaron Leavitt Aaron.Leavitt@valpo.edu 219.464.6953 (phone) \* 219.464.5762 (fax) 1009 Union Street \* Valparaiso, IN \* 46383

www.valpoathletics.com

#### CRUSADER ALL-TIME LEADERS POINTS

NAME	YEARS	POINTS
Bryce Drew	1994-98	2,142
Tracy Gipson	1989-93	1,785
Dan Oppland	2002-06	1,780
Lubos Barton	1998-02	1,675
Raitis Grafs	1999-03	1,621
Bruce Lindner	1967-70	1,539
Dick Jones	1965-68	1,520
Harry Bell	1984-88	1,508
David Redmon	1992-95	1,470
Jim Ford	1985-89	1,436
John Wolfenberg	1970-73	1,430
Jeff Simmons	1978-82	1,395
Mike Jones	1986-90	1,378
Milo Stovall	1998-02	1,345
Chuck Kriston	1960-63	1,287
Darryl Ashby	1974-78	1,247
Lance Barker	1991-95	1,196
Scott Anselm	1985-89	1,195
Vern Curtis	1964-67	1,190
Urule Igbavboa	2005-pres.	1,182
	Bryce Drew Tracy Gipson Dan Oppland Lubos Barton Raitis Grafs Bruce Lindner Dick Jones Harry Bell	Bryce Drew         1994-98           Tracy Gipson         1989-93           Dan Oppland         2002-06           Lubos Barton         1998-02           Raitis Grafs         1999-03           Bruce Lindner         1967-70           Dick Jones         1965-68           Harry Bell         1984-88           David Redmon         1992-95           Jim Ford         1985-89           John Wolfenberg         1970-73           Jeff Simmons         1978-82           Mike Jones         1986-90           Milo Stovall         1998-02           Chuck Kriston         1960-63           Darryl Ashby         1974-78           Lance Barker         1991-95           Scott Anselm         1985-89           Vern Curtis         1964-67

#### REBOUNDS

	NAME	YEARS	BOARDS
1.	Chris Ensminger	1992-96	910
2.	Raitis Grafs	1999-03	841
3.	Dan Oppland	2002-06	782
4.	Lubos Barton	1998-02	753
5.	Urule Igbavboa	2005-09	706
6.	Joaquim Gomes	2000-04	704
7.	John Wolfenberg	1970-73	702
8.	Jeff Simmons	1978-82	681
9.	Darryl Ashby	1974-78	662
10.	Harry Bell	1984-88	647
11.	Jim Ford	1985-89	641
12.	Ken Rakow	1964-67	622
13.	Wally Schultz	1970-73	584
14.	Bill Jenkins	1994-98	574
15.	Zoran Viskovic	1996-99	551
16.	Joel Oberman	1971-75	546
	Jon Robisch	1961-64	546
18.	Jim Stueve	1982-86	545
19.	Donald Bielke	1951-53	521
	Max Kipfer	1975-79	521
	STE	ALS	
	NAME	YEARS	STEALS
1.	Lubos Barton	1998-02	190
2.	Bryce Drew	1994-98	186
3.	Ali Berdiel	2001-06	176
4.	Scott Anselm	1985-89	174
5.	Milo Stovall	1998-02	165
6.	John McIlvain	1980-84	157
7.	Jamie Sykes	1993-98	150
8.	Raitis Grafs	1999-03	142

1989-93

2005-pres.

138

130

9. Tracy Gipson

10. Jake Diebler

**McPherson Gets to 1,000:** Fifth-year senior guard Brandon McPherson became the 29th player in Crusader basketball history to reach the 1,000 point milestone on Saturday afternoon with a leaner from the baseline midway through the first half in the victory over Cleveland State. McPherson scored just 46 points as a freshman before putting up 350 and 363 points in his sophomore and junior years, respectively. After a truncated inital senior season with 46 points, he has scored 210 points to date this year for a career total of 1,015 points. If he maintains his current scoring pace of 11.1 PPG this year, he will finish right around 20th on Valpo's all-time scoring chart.

**Back in the Groove:** McPherson had struggled for a stretch of time prior to last weekend's games, scoring just 6.1 PPG on 34.1% FG and 22.2% 3PT shooting in the seven games from Concordia through Wright State while not reaching double figures once. But the senior posted back-to-back strong games, leading all players against YSU with 22 points on 9-of-16 shooting and again pacing everybody versus CSU with 21 points on 8-of-11 shooting.

Wood Scores in Bunches: Redshirt sophomore guard Brandon Wood has proven to be among the most prolific scorers the Crusaders have seen in their D-I history, scoring 30 or more points twice already to join Bryce Drew and Dan Oppland as the only players in the last 15 years to score 30 multiple times in a career. Wood, who currently paces the Horizon League with 18.9 points/ game and also ranks third in the league in field goal percentage (.484) and in 3-point percentage (.451), also has reached at least 20 points on seven other occasions, including 20 points in Valpo's win Thursday over Youngstown State. Most recently, Wood posted 17 points and four rebounds in the Crusader win over the Vikings.

Johnson Remains Steady in the Post: Redshirt junior forward Cory Johnson has been a model of consistency down low this year for a mainly perimeter-based Crusader team. Johnson most recently went for 15 points and seven rebounds in Saturday's win over Cleveland State, right around his season averages of 15.7 PPG and 6.2 RPG. The redshirt junior, who has scored in double figures in 17 of Valpo's 19 games and has paced the Crusaders in rebounding 11 times, is fifth in the league in scoring, sixth in rebounding and second in field goal percentage (.570).

Another Deep Threat: Johnson was just 0-of-4 from behind the 3-point line in Valpo's first 15 games of the season, but has showcased his touch from downtown over the last four games, going 8-of-10 from deep since the start of the Detroit game. His long-range ability adds another threat to a Crusader squad that is connecting at a 39.1% clip overall and 42.4% clip in league play from 3-point range on the season.

Quickly: Freshman guard Ryan Broekhoff enjoyed a tremendous game in Valpo's win Saturday, matching a career high with eight rebounds while scoring 13 points on 6-of-8 shooting ... Broekhoff also added three assists and three blocked shots ... junior guard Howard Little and freshman guard Tommy Kurth each tied their career high with five assists against the Vikings ... the Crusaders committed a season-low 12 fouls in Saturday's win ... Valpo has yet to out-rebound a league opponent, but has also not been out-rebounded by more than five caroms in league play.


#### CRUSADER ALL-TIME LEADERS ASSISTS

	NAME	YEARS	ASTS
1.	Bryce Drew	1994-98	626
2.	John McIlvain	1980-84	582
3.	Ali Berdiel	2001-06	507
4.	Jarryd Loyd	2004-08	405
5.	Todd Smith	1985-89	368
6.	Scott Anselm	1985-89	360
	Lubos Barton	1998-02	360
8.	Jamie Sykes	1993-98	359
9.	Rob Cavanaugh	1990-94	329
10.	Tracy Gipson	1989-93	316
11.	Milo Stovall	1998-02	295
12.	Jared Nuness	1997-02	290
13.	Tim Hostetler	1974-78	284
14.	Greg Tonagel	1998-04	280
15.	Brandon McPherson	2005-pres.	262
16.	Ron Howard	2003-06	247
17.	Jake Diebler	2005-09	225
18.	Mike Jones	1986-90	217
19.	Darryl Ashby	1974-78	201
20.	Randy Okrzesik	1980-82	200

## FIELD GOAL PCT.

	INAME	ILANS	<b>FG</b> 70					
1.	Zoran Viskovic	1996-99	59.5%					
2.	Ivan Vujic	1998-00	56.3%					
3.	Raitis Grafs	1999-03	55.7%					
4.	Urule Igbavboa	2005-pres.	53.6%					
5.	Chris Ensminger	1992-96	52.3%					
6.	Morris Smith*	1979-81	52.2%					
7.	Dan Oppland	2002-06	51.7%					
8.	Jeff Simmons	1978-82	51.5%					
9.	Bill Jenkins	1994-98	50.4%					
10.	Anthony Allison	1994-96	50.1%					
	Minimum 500 f	ield goal attempt	s					
*.	* - Failed to meet min. attempts requirement, bu							
	retains position wh	en given minin	num					

Ιт	HREE-PC	DINT F	PCT.
	NAME	YEARS	3PT%
1.	Samuel Haanpää	2006-08	44.5%
2.	Bryce Drew	1994-98	43.5%
	Shawn Huff	2004-08	43.5%
4.	Lance Barker	1991-95	42.8%
5.	Seth Colclasure	2002-06	42.6%
6.	Rob Cavanaugh	1990-94	42.3%
7.	Brandon McPherson	2005-pres.	41.6%
8.	Casey Schmidt	1992-94	41.0%
9.	Mike Jones	1986-90	40.9%
10.	Scott Anselm	1985-89	39.1%
	Minimum 150	career attempts	



#### CRUSADER GAME NOTES Valparaiso at UIC

Valparaiso at UIC Thursday, January 21, 2010 - 7 p.m.

> Men's Basketball Contact: Aaron Leavitt Aaron.Leavitt@valpo.edu 219.464.6953 (phone) \* 219.464.5762 (fax) 1009 Union Street \* Valparaiso, IN \* 46383 www.valpoathletics.com

#### TEAM COMPARISON VALPO UIC Record 8-11 5-12 **Points Scored** 70.9 59.4 **Points Allowed** 72.8 66.3 First Half Pts. 33.9 27.5 Second Half Pts. 36.9 31.9 **FG**% 47.0% 37.6% Opp. FG% 45.8% 42.3% 39.1% 3-pt. % 28.1% *Opp. 3-pt. %* 36.0% 34.9% Free Throw % 69.5% 70.1% Total Rebounds 31.2 33.2 9.7 Offensive Rebs. 11.1 -2.1 -6.5 Reb. Margin Assists 14.9 9.8 13.0 **Turnovers** 14.6 **TO** Forced 14.2 15.4 7.4 7.4 Steals **Blocks** 2.2 2.2 Fouls 19.6 17.4 Home Attendance 2,598 3,466

			G	<b>SAME</b>	E-B	SY-GA	۱M	E				
OPPONENT	DATE	SCORE	W/L	FG-FGA	PCT	3FG-FGA	РСТ	FT-FTA	PCT	REB	ASST	то
at Ball State	11/13	88-78	L	27-63	.429	7-22	.318	17-24	.708	29	18	9
at #6/4 UNC	11/15	88-77	L	29-67	.433	12-27	.444	7-10	.700	23	14	9
IU-South Bend	11/19	78-56	W	26-51	.510	7-19	.368	19-29	.655	38	13	19
at #2/2 Mich. St.	11/22	90-60	L	21-64	.328	4-23	.174	14-21	.667	31	12	9
at Georgia Southern	11/27	97-89	W	31-55	.564	9-17	.529	26-32	.813	34	23	19
vs. Troy	11/28	80-64	L	23-60	.383	9-27	.333	9-13	.692	31	16	14
vs. ArkFort Smith	11/29	86-74	W	35-60	.583	8-17	.471	8-14	.571	34	24	11
at #23/20 Butler *	12/5	84-67	L	24-45	.533	7-15	.467	12-15	.800	20	14	15
at #5/5 Purdue	12/9	86-62	L	19-45	.422	5-18	.278	19-24	.792	28	9	18
Toledo	12/12	81-49	W	31-59	.525	12-23	.522	7-13	.538	34	18	9
Concordia	12/19	83-57	W	33-62	.532	8-19	.421	9-15	.600	45	27	19
at IPFW	12/22	75-72	L	25-50	.500	5-17	.294	17-27	.630	36	9	18
at Akron	12/27	77-57	L	18-40	.450	6-16	.375	15-21	.714	22	5	18
Milwaukee *	12/31	55-54	W	20-51	.392	7-15	.467	8-10	.800	31	10	15
Green Bay *	1/2	64-58	L	18-48	.375	4-17	.235	18-23	.783	31	10	13
at Detroit *	1/8	77-67	L	26-51	.510	7-15	.467	8-11	.727	26	14	17
at Wright St. *	1/10	59-57	L	22-45	.489	9-18	.500	4-7	.571	31	15	19
Youngstown St. *	1/14	70-66	W	25-58	.431	8-18	.444	12-16	.750	35	12	10
Cleveland St. *	1/16	78-71	W	29-51	.569	8-20	.400	12-22	.545	34	20	16

#### 2009-10 TEAM MILESTONES


	ILESIONES	
Most points	97, at Georgia Southern	M
Fewest points	55, Milwaukee	M
Most points allowed	90, at Michigan St.	Hi
Fewest points allowed	49, Toledo	Hi
Highest FG percentage	.583, vs. ArkFort Smith	Hi
Lowest FG percentage	.328, at Michigan St.	M
Highest opponent FG percentage	.578, at Ball St.	M
Lowest opponent FG percentage	.310, Concordia	M
Most three-pointers made	12, twice	M
Most three-pointers attempted	27, twice	M
Most three-point makes allowed	11, vs. ArkFort Smith	M
Fewest three-point makes allowed	1, Toledo	
Most free throws made	26, at Georgia Southern	
Most free throws attempted	32, at Georgia Southern	
Most free throw makes allowed	32, at Ball St.	
Fewest free throw makes allowed	7, Milwaukee	
Most rebounds	45, Concordia	
Most offensive rebounds	16, Concordia	
Fewest rebounds	20, at Butler	
Most rebounds allowed	45, at Michigan St.	
Fewest rebounds allowed	21, at Butler	
Most assists	27, Concordia	
Fewest assists	5, at Akron	
Most turnovers	19, four times	
Fewest turnovers	9, four times	
Most turnovers forced	20, at Georgia Southern	
Fewest opponent turnovers	9, twice	
Most fouls	30, at Ball St.	
Fewest fouls	12, Cleveland St.	

### 2009-10 INDIVIDUAL MILESTONES

Most points, game	39, Wood at Georgia Southern
Most points, half	21, Wood at Georgia Southern (1st)
Highest FG% (min. 5 att.)	.800, Kenney Milwaukee
Highest 3PT% (min. 3 att.)	1.000, Johnson at Detroit
Highest FT% (min. 4 att.)	1.000, eight times (M.R. Wood YSU)
Most rebounds	12, Johnson IUSB
Most assists	7, Kenney vs. ArkFort Smith
Most turnovers	7, Johnson at IPFW
Most steals	5, Johnson at Purdue
Most blocks	3, twice (M.R. Broekhoff CSU)
Most minutes played	37, twice (M.R. Johnson at Detroit)

### VALPO'S RECORD WHEN...

Shooting better than opp.	7-2
Shooting worse than opp.	1-8
Leading at halftime	7-2
Trailing at halftime	1-9
Outrebounding opp.	4-1
Outrebounded by opp.	4-10
Scoring 75+ points	6-2
Scoring 70-74 points	1-1
Scoring 60-69 points	0-5
Scoring less than 60	1-3
Committing more TOs	5-8
Committing fewer TOs	3-3
Game decided by 5 or less pts.	2-2
Game decided by 6-10 pts.	2-3
Game decided by 11-15 pts.	1-1
Game decided by 15+ pts.	3-5
Making more threes than opp.	3-6



# B

# #1 MICHAEL ROGERS

#### Guard \* Junior \* 6'6" Kingston, Jamaica/ Redemption [N.Y.] Christian

- Has appeared in all 19 games this season, making nine starts

- Surpassed 500-point milestone for his career with a quartet of 3-pointers 1/10 at Wright St., matching season high with 12 points

- Played season-high 34 minutes in start 12/31 vs. Milwaukee, scoring eight points
- Came off bench with 11 points, five rebounds and season-high three assists 12/19 vs. Concordia

- Scored nine points on a trio of 3-pointers 12/12 against Toledo

- Connected on three trifectas en route to 12 points 12/5 at #23/20 Butler
- Matched career best with four free throws made 11/27 at Georgia Southern





#### Forward \* Sr./Jr. \* 6'7" Duluth, Minn/Duluth East [lowa State]

Only Crusader to start all 19 games this year
Ranks among league's best in scoring (15.7, 5th), rebounding (6.2, 6th) and field goal pct. (.570, 2nd)

- Has scored in double figures 17 times, including 20 or more points on five occasions

- Paced Crusaders in rebounding in 11 games
- Hit 7-of-9 from the floor, including two triples, while

leading Crusaders with 17 points and nine rebounds 1/10 at Wright State

Hit first three 3-pointers of season in 10-of-16 effort en route to career-best 31 points 1/8 at Detroit
Scored 26 points on 12-of-16 shooting 11/29 vs. Arkansas-Fort Smith

- Recorded double-double with 16 points and 12 rebounds 11/19 against IU-South Bend

Opponent	Date	GS	Min	FG-FGA	3FG-FGA	FT-FTA	O-D	REB	PF	Α	то	Blk	Stl	Pts
at Ball St.	11/13	*	12	2-3	0-0	2-2	0-2	2	0	1	0	0	1	6
at #6/4 UNC	11/15	*	20	0-3	0-3	0-0	0-1	1	1	2	0	0	2	0
IU-South Bend	11/19		20	1-5	1-4	1-2	2-4	6	0	0	2	0	0	4
at #2/2 MSU	11/22	*	22	2-7	0-4	0-0	3-1	4	1	1	2	0	0	4
at Ga. Southern	11/27		14	1-2	1-1	4-4	0-1	1	0	0	2	0	1	7
vs. Troy	11/28		10	0-2	0-2	0-0	0-0	0	0	0	1	0	3	0
vs. ArkFort Smith	11/29		14	4-4	1-1	0-0	0-1	1	1	1	1	0	0	9
at #23/20 Butler	12/5		25	4-6	3-4	1-2	1-1	2	2	2	1	1	0	12
at #5/5 Purdue	12/9		16	3-6	1-3	0-0	0-2	2	3	1	2	0	0	7
Toledo	12/12		15	3-6	3-4	0-0	2-1	3	0	1	0	0	1	9
Concordia (Wis.)	12/19		21	4-8	2-4	1-2	2-3	5	2	3	2	0	1	11
at IPFW	12/22		10	1-1	0-0	0-0	1-0	1	4	0	1	1	0	2
at Akron	12/27		15	0-2	0-1	1-2	0-1	1	2	1	1	0	0	1
Milwaukee	12/31	*	34	4-10	0-2	0-0	0-2	2	2	1	3	0	1	8
Green Bay	1/2	*	28	1-4	1-3	0-0	0-1	1	3	1	1	0	0	3
at Detroit	1/8	*	32	2-6	1-2	0-0	1-2	3	3	1	3	0	0	5
at Wright St.	1/10	*	24	4-7	4-6	0-0	1-0	1	1	0	3	0	0	12
Youngstown St.	1/14	*	28	2-7	0-1	0-0	4-2	6	1	0	0	2	1	4
Cleveland St.	1/16	*	17	0-3	0-1	1-2	2-1	3	0	1	3	0	0	1
2009-2010 Pct./Per Game		19-9	377 19.8	38-92 .413	18-46 .391	11-16 .688	19-26	45 2.4	26	17 0.9	28	4	11	105 5.5
CAREER Pct./Per Game		81-44	1718 21.2	196-449 .437	65-198 .328	57-87 .655	95-201	296 3.7	113	73 0.9	110	11	54	514 6.3

CRUSADER GAME NOTES Valparaiso at UIC

> Thursday, January 21, 2010 - 7 p.m. Men's Basketball Contact: Aaron Leavitt Aaron Leavitt@valpo.edu

> > 219.464.6953 (phone) \* 219.464.5762 (fax) 1009 Union Street \* Valparaiso, IN \* 46383 www.valpoathletics.com


	Season Highs
Points	12, twice (M.R. 1/10/10)
Rebounds	6, twice (M.R. 1/14/10)
Assists	3, Concordia (12/19/09)
FG Made	4, five times (M.R. 1/10/10)
3Pt Made	4, at Wright St. (1/10/10)
FT Made 4,	at Georgia Southern (11/27/09)

	Career Highs
Points	23, Marian (11/15/08)
Rebounds	15, Wright St. (1/10/09)
Assists	6, Green Bay (1/24/09)
FG Made	11, Marian (11/15/08)
3Pt Made	5, Wright St. (3/1/08)
FT Made	4, four times (M.R. 11/27/09)

Opponent	Date	GS	Min	FG-FGA	3FG-FGA	FT-FTA	O-D	REB	PF	Α	то	Blk	Stl	Pts
at Ball St.	11/13	*	35	9-14	0-1	3-8	4-5	9	2	0	2	0	3	21
at #6/4 UNC	11/15	*	29	3-11	0-1	1-1	3-2	5	4	4	3	0	1	7
IU-South Bend	11/19	*	34	6-9	0-0	4-6	4-8	12	2	1	1	2	2	16
at #2/2 MSU	11/22	*	30	6-14	0-1	4-9	1-1	2	1	1	2	0	0	16
at Ga. Southern	11/27	*	16	4-9	0-0	6-7	3-2	5	5	2	2	0	0	14
vs. Troy	11/28	*	23	4-10	0-0	3-4	5-3	8	1	0	1	1	0	11
vs. ArkFort Smith	11/29	*	34	12-16	0-0	2-5	4-5	9	2	2	3	3	0	26
at #23/20 Butler	12/5	*	27	6-8	0-0	5-5	1-4	5	4	2	2	0	0	17
at #5/5 Purdue	12/9	*	27	3-7	0-1	5-6	2-2	4	4	2	2	0	5	11
Toledo	12/12	*	26	7-10	0-0	1-3	3-6	9	1	1	0	1	3	15
Concordia (Wis.)	12/19	*	21	9-13	0-0	2-2	2-3	5	0	1	2	2	2	20
at IPFW	12/22	*	34	7-9	0-0	8-13	4-4	8	4	0	7	0	1	22
at Akron	12/27	*	27	4-6	0-0	3-4	0-2	2	2	0	3	0	1	11
Milwaukee	12/31	*	29	2-8	0-0	1-1	0-5	5	3	0	2	0	2	5
Green Bay	1/2	*	28	3-6	0-0	8-9	1-2	3	5	0	3	1	0	14
at Detroit	1/8	*	37	10-16	3-3	8-10	3-2	5	2	2	1	1	1	31
at Wright St.	1/10	*	33	7-9	2-2	1-3	3-6	9	2	1	5	1	1	17
Youngstown St.	1/14	*	33	4-11	1-2	1-2	1-5	6	1	2	3	0	1	10
Cleveland St.	1/16	*	33	4-7	2-3	5-10	1-6	7	3	0	2	2	1	15
2009-2010 Pct./Per Game		19-19	556 29.3	110-193 .570	8-14 .571	71-108 .657	45-73	118 6.2	48	21 1.1	46	14	24	299 15.7

	Season Highs
Points	31, at Detroit (1/8/10)
Rebounds	12, IUSB (11/19/09)
Assists	4, at North Carolina (11/15/09)
FG Made	12, vs. ArkFort Smith (11/29/09)
3Pt Made	3, at Detroit (1/8/10)
FT Made	8, three times (M.R. 1/8/10)

Care	eer Highs (at Valpo)
Points	31, at Detroit (1/8/10)
Rebounds	12, IUSB (11/19/09)
Assists	4, at North Carolina (11/15/09)
FG Made 1	2, vs. ArkFort Smith (11/29/09)
3Pt Made	3, at Detroit (1/8/10)
FT Made	8, three times (M.R. 1/8/10)



# #5 **CAMERON** WITT

#### Forward \* Sophomore \* 6'9" Launceston, Tasmania, Australia/Launceston

- Has appeared in 17 of Valpo's 19 games this year - Saw 14 minutes of action 1/2 against Green Bay, going for four points and four rebounds

- Played key 11 minutes in first half 12/31 against Milwaukee, tying for team-high honors and setting a season high with five rebounds

- Made first start of season 12/27 at Akron
- Posted season-best six points 11/28 vs. Troy
- Saw a season-high 19 minutes of action 11/15 at #6/4 North Carolina

- Matched career best with four assists against the Tar Heels

Opponent	Date	GS	Min	FG-FGA	3FG-FGA	FT-FTA	O-D	REB	PF	Α	то	Blk	Stl	Pts
at Ball St.	11/13		11	0-2	0-1	0-0	0-1	1	4	1	0	0	0	0
at #6/4 UNC	11/15		19	0-3	0-0	0-0	0-1	1	3	4	1	1	0	0
IU-South Bend	11/19		2	0-0	0-0	0-0	0-0	0	2	0	2	0	0	0
at #2/2 MSU	11/22		7	0-2	0-0	0-0	0-0	0	3	0	0	0	0	0
at Ga. Southern	11/27		13	1-4	0-0	0-0	0-1	1	4	1	1	0	1	2
vs. Troy	11/28		14	3-6	0-0	0-0	0-3	3	5	2	3	0	0	6
vs. ArkFort Smith	11/29		2	1-2	0-0	0-0	0-0	0	1	0	0	0	0	2
at #23/20 Butler	12/5					Di	d Not P	lay						
at #5/5 Purdue	12/9		11	0-0	0-0	0-0	1-1	2	1	0	2	0	0	0
Toledo	12/12		14	1-3	0-0	0-0	0-2	2	4	1	1	1	0	2
Concordia (Wis.)	12/19		9	1-3	0-0	0-0	1-1	2	4	0	2	0	0	2
at IPFW	12/22		1	0-0	0-0	0-0	0-1	1	0	0	0	0	0	0
at Akron	12/27	*	13	0-1	0-0	0-0	0-1	1	5	0	1	0	0	0
Milwaukee	12/31		11	1-2	0-0	0-0	3-2	5	1	0	2	1	0	2
Green Bay	1/2		15	2-4	0-0	0-1	1-3	4	1	0	1	0	0	4
at Detroit	1/8					Di	d Not P	lay						
at Wright St.	1/10		5	0-0	0-0	0-0	0-1	1	0	0	0	0	0	0
Youngstown St.	1/14		6	1-2	0-0	0-0	0-1	1	4	0	0	0	0	2
Cleveland St.	1/16		6	1-2	0-0	0-0	1-1	2	0	0	1	0	0	2
2009-2010		17-1	159	12-36	0-1	0-1	7-20	27	42	9	17	3	1	24
Pct./Per Game			9.4	.333	.000	.000		1.6		0.5				1.4
CAREER Pct./Per Game		48-10	575 12.0	75-170 .441	3-21 .143	16-33 .485	32-51	83 1.7	107	24 0.5	52	16	4	169 3.5

CRUSADER GAME NOTES Valparaiso at UIC

Thursday, January 21, 2010 - 7 p.m. Men's Basketball Contact: Aaron Leavitt Aaron.Leavitt@valpo.edu

> 219.464.6953 (phone) \* 219.464.5762 (fax) 1009 Union Street \* Valparaiso, IN \* 46383 www.valpoathletics.com

	Season Highs
Points	6, vs. Troy (11/28/09)
Rebounds	5, Milwaukee (12/31/09)
Assists	4, at North Carolina (11/15/09)
FG Made	3, vs. Troy (11/28/09)
3Pt Made	None
FT Made	None

	Career Highs
Points	16, Marian (11/15/08)
Rebounds	7, twice (M.R. 2/18/09)
Assists	4, twice (M.R. 11/15/09)
FG Made	8, Marian (11/15/08)
3Pt Made	1, three times (M.R. 2/7/09)
FT Made	3, twice (M.R. 2/21/09)



# **#10 BRANDON McPHERSON**

#### Guard \* 5th/Sr. \* 6'1" Indianapolis, Ind./ Lawrence North

- Has appeared in all 19 games this year, making 13 starts - Fifth-year senior became 29th player in Valpo history to pass 1,000 career points last time out against Cleveland St. en route to 21 points on 8-of-11 shooting

- Currently ranks fourth in the league in 3-point percentage (.440)

- Seventh in Crusader history in career 3-point percentage (.416); tenth in 3-pointers made (138)

- Leads team in assists with 2.5/game; 262 career assists ranks 15th in Crusader history

- Has scored in double figures eight times on the year - Hit career-best nine shots from the field, including four


3-pointers, to score 22 points 1/14 in win over YSU

- Set a new career high with 25 points 11/19 against	
IU-South Bend, including five 3-pointers	

Opponent	Date	GS	Min	FG-FGA	3FG-FGA	FT-FTA	O-D	REB	PF	Α	то	Blk	Stl	Pts
at Ball St.	11/13	*	29	2-7	1-4	6-7	1-2	3	2	6	1	0	0	11
at #6/4 UNC	11/15	*	31	7-14	4-6	2-2	0-2	2	4	0	1	0	1	20
IU-South Bend	11/19	*	28	7-9	5-6	6-8	0-1	1	3	2	4	0	1	25
at #2/2 MSU	11/22	*	28	3-10	2-5	1-2	0-2	2	4	3	1	0	0	9
at Ga. Southern	11/27	*	33	3-7	2-3	2-2	1-2	3	4	6	4	0	2	10
vs. Troy	11/28	*	20	2-5	2-5	0-0	0-1	1	1	3	2	0	1	6
vs. ArkFort Smith	11/29		31	6-12	4-8	2-2	0-2	2	2	4	2	0	1	18
at #23/20 Butler	12/5	*	31	2-6	0-1	2-2	2-0	2	1	3	4	0	2	6
at #5/5 Purdue	12/9		25	1-2	0-1	2-2	0-0	0	2	1	1	0	0	4
Toledo	12/12	*	24	5-13	3-8	2-2	0-1	1	3	3	1	0	0	15
Concordia (Wis.)	12/19	*	23	3-8	1-3	1-2	0-5	5	4	1	0	1	0	8
at IPFW	12/22	*	31	3-10	0-3	2-2	0-1	1	5	2	3	0	0	8
at Akron	12/27		23	2-4	1-3	3-3	0-2	2	1	0	2	0	0	8
Milwaukee	12/31		21	1-5	0-1	1-2	0-0	0	2	3	1	1	1	3
Green Bay	1/2		20	2-6	1-3	2-2	0-1	1	3	4	1	0	0	7
at Detroit	1/8		21	1-5	0-3	0-0	0-0	0	3	1	3	0	0	2
at Wright St.	1/10	*	26	3-6	1-2	0-0	0-1	1	4	1	2	0	0	7
Youngstown St.	1/14	*	32	9-16	4-6	0-0	0-3	3	3	2	0	0	3	22
Cleveland St.	1/16	*	29	8-11	2-4	3-3	0-0	0	2	2	3	0	1	21
2009-2010		19-13	506	70-156	33-75	37-43	4-26	30	53	47	36	2	13	210
Pct./Per Game			26.6	.449	.440	.860		1.6		2.5				11.1
CAREER		116-71	2744	350-745	138-332	177-227	42-185	5 2 2 7	263	262	178	12	57	1015
Pct./Per Game			23.7	.470	.416	.780		2.0		2.3				8.8

	Season Highs
Points	25, IUSB (11/19/09)
Rebounds	5, Concordia (12/19/09)
Assists	6, twice (M.R. 11/27/09)
FG Made	9, Youngstown St. (1/14/10)
3Pt Made	5, IUSB (11/19/09)
FT Made	6, twice (M.R. 11/19/09)

	Career Highs
Points	25, IUSB (11/19/09)
Rebounds	6, twice (M.R. 2/1/07)
Assists	9, Marquette (11/27/06)
FG Made	9, Youngstown St. (1/14/10)
3Pt Made	5, three times (M.R. 11/19/09)
FT Made	8, twice (M.R. 12/23/06)





# #14 HOWARD LITTLE

#### Guard \* Junior \* 6'3" Chicago, III./Stoneridge [Calif.] School

- Has appeared in all 19 of Valpo's games this season, making 12 starts

- Leads Crusaders in steals (1.3/game); ranks third on squad in rebounding (4.0/game)

- Has scored in double figures five times on the year - Matched career best last time out against Cleveland

St. with five assists off the bench

- Paced Valpo and tied season high with seven rebounds 1/8 at Detroit
- Posted ten points, five rebounds (including four
- offensive) and three steals 1/2 against Green Bay
- Scored a season-high 14 points 12/5 at #23/20 Butler, going 6-of-10 from the floor
- Pulled down seven rebounds 12/22 at IPFW



## #20 TOMMY KURTH

#### Guard \* Freshman \* 6'1" Osceola, Ind./ Penn

- Freshman has appeared in 18 games this year, starting each of the last 11

- Solid ballhandler is second on team with assist/ turnover ratio of 1.88

- Matched season-best with five assists last time out in win over Cleveland State

- Pulled down a career-best six rebounds at IPFW 12/22

- Handed out four assists and registered four steals 12/19 against Concordia

- Knocked down a pair of triples for career-high six points 12/5 at Butler

- Dished out five assists without committing a turnover in first career game 11/13 at Ball State

						napounou								
Opponent	Date	GS	Min	FG-FGA	3FG-FGA	FT-FTA	O-D	REB	PF	Α	то	Blk	Stl	Pts
at Ball St.	11/13	*	20	4-6	2-3	0-0	1-2	3	5	0	1	1	2	10
at #6/4 UNC	11/15	*	15	1-6	0-2	0-0	1-3	4	3	0	1	0	1	2
IU-South Bend	11/19	*	31	5-9	0-2	1-3	1-3	4	2	2	0	1	2	11
at #2/2 MSU	11/22	*	26	1-4	0-1	0-0	5-1	6	1	3	0	0	3	2
at Ga. Southern	11/27		24	2-3	0-0	2-3	1-3	4	3	4	2	0	4	6
vs. Troy	11/28		13	1-6	0-2	0-0	0-2	2	0	0	1	0	1	2
vs. ArkFort Smith	11/29		30	3-7	2-2	2-2	3-2	5	4	3	1	0	2	10
at #23/20 Butler	12/5		31	6-10	0-3	2-4	0-2	2	1	3	1	0	1	14
at #5/5 Purdue	12/9	*	25	0-3	0-2	1-2	0-3	3	4	0	3	0	1	1
Toledo	12/12	*	24	2-5	1-2	0-0	0-3	3	1	0	0	0	1	5
Concordia (Wis.)	12/19	*	24	1-4	0-2	0-1	4-2	6	2	5	3	1	0	2
at IPFW	12/22	*	26	2-5	0-1	1-2	1-6	7	5	0	1	0	1	5
at Akron	12/27	*	27	2-4	0-1	2-4	1-3	4	2	2	4	0	0	6
Milwaukee	12/31	*	14	1-3	0-0	0-1	2-2	4	1	0	1	1	0	2
Green Bay	1/2	*	30	4-7	0-2	2-4	4-1	5	5	1	3	0	3	10
at Detroit	1/8	*	20	3-3	0-0	0-0	3-4	7	1	2	1	0	2	6
at Wright St.	1/10		17	1-3	0-1	0-1	1-2	3	3	1	0	0	1	2
Youngstown St.	1/14		20	2-4	0-1	2-4	1-0	1	1	0	0	0	0	6
Cleveland St.	1/16		17	3-4	0-0	0-0	2-1	3	2	5	1	0	0	6
2009-2010		19-12	434	44-96	5-27	15-31	31-45	76	46	31	24	4	25	108
Pct./Per Game			22.8	.458	.185	.484		4.0		1.6				5.7
CAREER		85-43	1672	179-426	51-157	79-146	115-157	272	175	90	97	8	87	488
Pct./Per Game			19.7	.420	.325	.541		3.2		1.1				5.7

CRUSADER GAME NOTES Valparaiso at UIC

> **Thursday, January 21, 2010 - 7 p.m.** Men's Basketball Contact: Aaron Leavitt Aaron.Leavitt@valpo.edu

219.464.6953 (phone) \* 219.464.5762 (jax) 1009 Union Street \* Valparaiso, IN \* 46383 www.valpoathletics.com


	Season Highs
Points	14, at Butler (12/5/09)
Rebounds	7, twice (M.R. 1/8/10)
Assists	5, twice (M.R. 1/16/10)
FG Made	6, at Butler (12/5/09)
3Pt Made	2, twice (M.R. 11/29/09)
FT Made	2, six times (M.R. 1/14/10)

	Career Highs
Points	28, Green Bay (1/24/09)
Rebounds	14, vs. Iona (11/22/08)
Assists	5, twice (M.R. 1/16/10)
FG Made	9, Green Bay (1/24/09)
3Pt Made	6, Green Bay (1/24/09)
FT Made	6, Akron (2/21/09)

Opponent	Date	GS	Min	FG-FGA	3FG-FGA	FT-FTA	O-D	REB	PF	Α	то	Blk	Stl	Pts
at Ball St.	11/13		21	0-3	0-3	0-0	0-1	1	2	5	0	0	2	0
at #6/4 UNC	11/15		8	1-1	1-1	0-2	0-0	0	2	0	0	0	0	3
IU-South Bend	11/19		8	1-1	1-1	0-0	0-1	1	1	0	0	0	0	3
at #2/2 MSU	11/22		15	0-1	0-1	0-0	0-1	1	3	1	0	1	1	0
at Ga. Southern	11/27		3	0-0	0-0	0-0	0-0	0	0	0	1	0	0	0
vs. Troy	11/28		14	0-3	0-2	0-0	0-2	2	1	2	0	0	2	0
vs. ArkFort Smith	11/29					Die	d Not F	Play						
at #23/20 Butler	12/5		16	2-2	2-2	0-0	0-1	1	3	2	1	0	1	6
at #5/5 Purdue	12/9	*	26	1-3	0-2	1-1	0-0	0	1	2	2	0	1	3
Toledo	12/12	*	27	1-1	1-1	1-3	0-4	4	1	2	0	0	1	4
Concordia (Wis.)	12/19	*	28	0-0	0-0	0-0	0-3	3	2	4	1	0	4	0
at IPFW	12/22	*	27	1-4	1-3	0-0	1-5	6	1	1	2	0	1	3
at Akron	12/27	*	25	0-1	0-1	0-0	0-1	1	3	0	3	0	1	0
Milwaukee	12/31	*	21	0-1	0-1	0-0	0-2	2	2	2	0	0	0	0
Green Bay	1/2	*	20	0-0	0-0	2-3	0-1	1	0	1	0	0	0	2
at Detroit	1/8	*	28	1-3	1-2	0-0	0-4	4	1	1	1	0	1	3
at Wright St.	1/10	*	20	2-2	0-0	1-1	0-2	2	1	3	2	0	0	5
Youngstown St.	1/14	*	24	0-1	0-1	3-4	0-3	3	2	1	2	0	2	3
Cleveland St.	1/16	*	33	1-4	1-4	0-1	0-3	3	2	5	2	0	0	3
2009-2010 Pct./Per Game		18-11	364 20.2	11-31 .355	8-25 .320	8-15 .533	1-34	35 1.9	28	32 1.8	17	1	17	38 2.1

	Season Highs
Points	6, at Butler (12/5/09)
Rebounds	6, at IPFW (12/22/09)
Assists	5, twice (M.R. 1/16/10)
FG Made	2, twice (M.R. 1/10/10)
3Pt Made	2, at Butler (12/5/09)
FT Made	3, Youngstown St. (1/14/10)

	Career Highs
Points	6, at Butler (12/5/09)
Rebounds	6, at IPFW (12/22/09)
Assists	5, twice (M.R. 1/16/10)
FG Made	2, twice (M.R. 1/10/10)
3Pt Made	2, at Butler (12/5/09)
FT Made	3, Youngstown St. (1/14/10)



#### CRUSADER GAME NOTES Valparaiso at UIC

#### Thursday, January 21, 2010 - 7 p.m.

Men's Basketball Contact: Aaron Leavitt Aaron.Leavitt@valpo.edu 219.464.6953 (phone) \* 219.464.5762 (jax) 1009 Union Street \* Valparaiso, IN \* 46383 nvnv.valpoathletics.com



# #23 MATT KENNEY

#### Guard \* Freshman \* 6'3" Mooresville, Ind./ Mooresville

Has appeared in all 19 games, making five starts
Leads team with 2.80 assist/turnover ratio and is third on squad with 2.2 assists/game
Played career-high 26 minutes 12/31 in win over Mil-

waukee, scoring ten points on 4-of-5 shooting

- Knocked down three 3-pointers en route to careerhigh 11 points 11/28 vs. Troy

- Registered seven assists without a turnover in win over Arkansas-Fort Smith 11/29

Opponent	Date	GS	Min	FG-FGA	3FG-FGA	FT-FTA	O-D	REB	PF	Α	то	Blk	Stl	Pts
at Ball St.	11/13		20	0-1	0-1	2-3	2-0	2	4	2	1	0	1	2
at #6/4 UNC	11/15		24	3-6	0-1	2-2	2-1	3	0	3	0	0	2	8
IU-South Bend	11/19		21	0-5	0-2	0-0	0-2	2	2	1	0	0	1	0
at #2/2 MSU	11/22		9	0-1	0-1	0-0	0-2	2	1	2	1	0	0	0
at Ga. Southern	11/27	*	14	1-2	0-1	0-0	0-1	1	0	2	1	0	1	2
vs. Troy	11/28	*	23	3-5	3-5	2-2	0-0	0	1	2	2	0	0	11
vs. ArkFort Smith	11/29	*	25	1-3	0-2	0-1	0-3	3	2	7	0	0	2	2
at #23/20 Butler	12/5	*	19	1-2	1-1	0-0	0-1	1	4	0	1	1	0	3
at #5/5 Purdue	12/9	*	17	3-5	0-1	3-5	1-2	3	1	2	0	0	0	9
Toledo	12/12		19	2-5	0-1	1-1	1-2	3	2	2	0	0	1	5
Concordia (Wis.)	12/19		15	0-0	0-0	0-0	1-0	1	3	4	1	0	2	0
at IPFW	12/22		20	1-2	0-1	0-0	0-2	2	4	1	0	0	1	2
at Akron	12/27		14	1-2	1-1	4-4	0-1	1	0	1	0	0	1	7
Milwaukee	12/31		26	4-5	2-3	0-0	1-1	2	3	2	2	1	2	10
Green Bay	1/2		14	0-4	0-3	0-0	0-0	0	2	2	0	0	0	0
at Detroit	1/8		26	2-6	1-3	0-0	0-2	2	2	4	0	0	2	5
at Wright St.	1/10		26	1-6	1-4	0-0	0-3	3	2	3	6	0	0	3
Youngstown St.	1/14		7	0-2	0-1	0-0	0-0	0	1	0	0	1	0	0
Cleveland St.	1/16		8	0-0	0-0	0-2	0-1	1	0	2	0	0	0	0
2009-2010 Pct./Per Game		19-5	347 18.3	23-62 .371	9-32 .281	14-20 .700	8-24	32 1.7	34	42 2.2	15	3	16	69 3.6

	Season Highs
Points	11, vs. Troy (11/28/09)
Rebounds	3, four times (M.R. 12/12/09)
Assists	7, vs. ArkFort Smith (11/29/09)
FG Made	4, Milwaukee (12/31/09)
3Pt Made	3, vs. Troy (11/28/09)
FT Made	4, at Akron (12/27/09)

	Career Highs
Points	11, vs. Troy (11/28/09)
Rebounds	3, four times (M.R. 12/12/09)
Assists	7, vs. ArkFort Smith (11/29/09)
FG Made	4, Milwaukee (12/31/09)
3Pt Made	3, vs. Troy (11/28/09)
FT Made	4, at Akron (12/27/09)



# #32 BRANDON WOOD

#### Guard \* Jr./So. \* 6'2" Kokomo, Ind./Kokomo [Highland C.C./Southern III.]

Transfer has started 18 of 19 games this year
Leads Horizon League and team with 18.9 points/ game, which is good for 44th nationally

- Scored in double figures 17 times and surpassed 20 points on nine occasions

- Has paced Valpo in the scoring column in 11 games - Scored 20 points while also matching career best with six assists and grabbing six rebounds 1/14 in win over YSU

- Set a new Crusader D-I record with 39 points 11/ 27 at Georgia Southern, going 13-of-18 from the floor and 10-of-12 from the foul line

- Posted 30 points, including six 3-pointers, 11/15 at #6/4 North Carolina

- Ranks third in league in field goal percentage (.484) and in 3-point percentage (.451)

Opponent	Date	GS	Min	FG-FGA	3FG-FGA	FT-FTA	O-D	REB	PF	А	то	Blk	Stl	Pts
at Ball St.	11/13		30	9-23	3-6	4-4	4-1	5	3	2	3	0	1	25
at #6/4 UNC	11/15		34	12-19	6-10	0-1	0-1	1	4	0	2	1	2	30
IU-South Bend	11/19		23	4-10	0-3	4-6	1-2	3	1	Õ	2	0	0	12
at #2/2 MSU	11/22	*	31	7-18	1-6	9-10	0-2	2	1	0	3	0	2	24
at Ga. Southern	11/27	*	36	13-18	3-7	10-12	1-8	9	0	3	4	0	3	39
vs. Troy	11/28	*	29	6-14	4-9	3-4	2-2	4	2	0	1	0	0	19
vs. ArkFort Smith	11/29	*	34	5-8	0-2	2-4	1-6	7	2	3	1	0	2	12
at #23/20 Butler	12/5	*	27	2-6	1-3	2-2	0-1	1	5	2	3	0	0	7
at #5/5 Purdue	12/9		32	6-14	3-4	6-6	2-7	9	2	1	4	1	0	21
Toledo	12/12		28	5-10	1-3	2-4	0-5	5	2	6	3	0	1	13
Concordia (Wis.)	12/19		27	8-13	1-3	4-5	1-5	6	0	6	4	0	0	21
at IPFW	12/22		31	9-16	4-7	1-4	2-4	6	3	1	3	0	1	23
at Akron	12/27		33	7-17	3-8	1-2	1-4	5	2	0	3	0	1	18
Milwaukee	12/31	*	37	6-15	4-7	6-6	0-5	5	0	2	3	0	2	22
Green Bay	1/2	*	36	6-14	2-3	4-4	0-8	8	3	1	4	0	2	18
at Detroit	1/8	*	27	6-10	1-1	0-1	0-2	2	5	3	6	0	2	13
at Wright St.	1/10	*	34	2-8	0-0	2-2	1-4	5	1	5	1	0	0	6
Youngstown St.	1/14	*	35	6-13	2-4	6-6	2-4	6	3	6	4	0	0	20
Cleveland St.	1/16	*	34	6-12	2-5	3-4	0-4	4	1	2	0	0	0	17
2009-2010 Pct./Per Game		19-18	598 31.5	125-258 .484	41-91 .451	69-87 .793	18-75	93 4.9	40	43 2.3	54	2	19	360 18.9

#### Season Highs

 Points
 39, at Georgia Southern (11/27/09)

 Rebounds
 9, twice (M.R. 12/9/09)

 Assists
 6, three times (M.R. 1/14/10)


 FG Made
 13, at Georgia Southern (11/27/09)

 3Pt Made
 6, at North Carolina (11/15/09)

 FT Made
 10, at Georgia Southern (11/27/09)

### Career Highs (at Valpo)

Points 3	9, at Georgia Southern (11/27/09)
Rebounds	9, twice (M.R. 12/9/09)
Assists	6, three times (M.R. 1/14/10)
FG Made	13, at Georgia Southern (11/27/09)
3Pt Made	6, at North Carolina (11/15/09)
FT Made	10 at Georgia Southern (11/27/09)



# #45

# **RYAN** BROEKHOFF

#### Guard \* Freshman \* 6'6" Frankston, Victoria, Australia/ Australian Institute of Sport

- Has played in all 19 games this season, starting six times

- Sharpshooter ranks 10th in league with a .396 3point percentage

- Has scored in double figures three times this year - Put together best all-around game of season last time out in win over CSU, going for 13 points, eight rebounds, three assists and three blocked shots

- Connected on four trifectas en route to career-high 17 points and eight rebounds against Concordia 12/19

- Scored 14 points, including three triples, at Georgia Southern 11/27

- Handed out four assists without a turnover 12/22at IPFW



# #33 CHRIS HALVORSEN

#### Forward \* Freshman \* 6'8" St. Paul, Minn./ **Henry Sibley**

- Has appeared in eight games this year for the Crusaders

- Connected on both shot attempts for four points against Toledo 12/12

- Has registered a pair of rebounds on three occasions, most recently in win over Concordia 12/19

- Handed out two assists twice this year

#### GS Min FG-FGA 3FG-FGA FT-FTA O-D REB PF то Blk Stl Pts Opponent Date Α at Ball St. 0 0 11/13 9 1-4 1-3 0-0 0-0 0 3 1 at #6/4 UNC 2-2 0 0 11 1-1 2-2 0-1 7 11/151 1 1 1 0 **IU-South Bend** 11/19 12 0-1 0-1 0-0 0-2 2 0 2 2 0 0 at #2/2 MSU 11/22 16 1-4 1-4 0-0 0-1 1 0 0 3 at Ga. Southern 11/27 25 5-7 3-5 1-2 1-4 5 2 0 0 0 14 11/28 0-0 2-0 2 0 0 0 2 vs. Trov 13 1-4 0-1 1 vs. Ark.-Fort Smith 11/29 1-5 0-1 0-0 1-0 0 0 0 0 2 6 1 1 at #23/20 Butler 12/514 1-3 0-1 0-0 1-1 2 4 1 0 1 2 at #5/5 Purdue 12/9 10 2-5 1-4 0-0 1-1 2 0 0 0 5 1 1 12/12 3-4 2 2 0 0 9 Toledo 8 3-4 0-0 0-2 0 17 Concordia (Wis.) 12/19 17 6-12 4-7 1-2 3-5 8 2 0 1 1 at IPFW 0-2 2 12/22 20 1-3 5-6 1-1 2 0 7 1 4 1 5 at Akron 12/27 17 2-3 1-1 0-0 1-0 0 0 1 1 1 1 Milwaukee 12/31 7 1-2 1-1 0-0 0-0 0 0 0 3 1 1 1 Green Bay 1/2 9 0-3 0-3 0-0 0-3 0 0 0 0 3 0 0 0 at Detroit 1/8 6 0-1 0-1 0-0 1-1 2 0 0 0 at Wright St. 1/10 15 2-4 1-3 0-0 1-1 2 0 0 0 0 5 1 Youngstown St. 1-2 2-3 0 3 1/141-2 0-0 5 0 15 1 1 1 13 Cleveland St. 1/16 23 6-8 1-3 0-0 2-68 2 3 4 3 1 2009-2010 19-6 253 36-77 19-48 9-12 17-32 49 21 19 14 7 8 100 Pct./Per Game 13.3 .468 .396 .750 2.6 1.0 5.3





Career Highs Points 17, Concordia (12/19/09) Rebounds 8, twice (M.R. 1/16/10) 4, at IPFW (12/22/09) Assists 6, twice (M.R. 1/16/10) FG Made 3Pt Made 4, Concordia (12/19/09) 5, at IPFW (12/22/09) FT Made

# #42 **MILOS MILOSEVIC**

#### Forward \* Sophomore \* 6'7" Bar, Montenegro/Oakmont (Calif.) H.S. [Yuba College]

- Has seen action in 11 games during first year in Crusader uniform

- Connected on only shot attempt in three minutes last time out at Detroit

- Broken into the scoring column five times, including four points 11/28 vs. Troy in a career-high 13 minutes

- Also pulled down three rebounds against the Trojans


- Registered a pair of assists in win over IU-South Bend 11/19

	0 771 4				o <b>xx</b> , <i>i</i>	0			
	Season Highs		Career Highs		Season Highs	Career Highs (at Valpo)			
Points	4, Toledo (12/12/09)	Points	4, Toledo (12/12/09)	Points	4, vs. Troy (11/28/09)	Points	4, vs. Troy (11/28/09)		
Rebounds	2, three times (M.R. 12/19/09)	Rebounds	2, three times (M.R. 12/19/09)	Rebounds	3, vs. Troy (11/28/09)	Rebounds	s 3, vs. Troy (11/28/09)		
Assists	2, twice (M.R. 12/19/09)	Assists	2, twice (M.R. 12/19/09)	Assists	2, IUSB (11/19/09)	Assists	2, IUSB (11/19/09)		
FG Made	2, Toledo (12/12/09)	FG Made	2, Toledo (12/12/09)	FG Made	2, vs. Troy (11/28/09)	FG Made	2, vs. Troy (11/28/09)		
3Pt Made	None	3Pt Made	None	3Pt Made	None	3Pt Made	None		
FT Made	1, three times (M.R. 12/27/09)	FT Made	1, three times (M.R. 12/27/09)	FT Made 1	, at Georgia Southern (11/27/09)	FT Made	1, at Georgia Southern $(11/27/09)$		

**CRUSADER GAME NOTES** Valparaiso at UIC

#### Thursday, January 21, 2010 - 7 p.m.

Men's Basketball Contact: Aaron Leavitt Aaron.Leavitt@valpo.edu 219.464.6953 (phone) \* 219.464.5762 (fax) 1009 Union Street \* Valparaiso, IN \* 46383 www.valpoathletics.com



# CRUSADER GAME NOTES

Valparaiso at UIC Thursday, January 21, 2010 - 7 p.m.

Men's Basketball Contact: Aaron Leavitt Aaron.Leavitt@valpo.edu 219.464.6953 (phone) \* 219.464.5762 (jax) 1009 Union Street \* Valparaiso, IN \* 46383 nvnv.valpoathletics.com



# #3 HRVOJE VUCIC

#### Center \* Freshman \* 7'1" Split, Croatia/ Faust Vrancic

- Has not played in a game this season in anticipation of using year as a redshirt season.

- Played basketball in Croatia for Cibona Zagreb, playing for squad in Nike International Junior Tournament each of the last two years

- Averaged 7.8 points and 4.0 rebounds per game in the 2008 tournament, including a 21-point, eightrebound effort in win over Eldo Caserta



#### Guard \* Sophomore \* 5'11" Frankenmuth, Mich./ Frankenmuth

- Walk-on has made seven appearances this year for Valpo

- Scored first career field goal at #2/2 Michigan State 11/22

- Handed out first career assist in win over Toledo 12/12

- Came up with an offensive rebound and a steal 12/19 against Concordia

	Season Highs
Points	2, at Michigan St. (11/22/09)
Rebounds	1, Concordia (12/19/09)
Assists	1, Toledo (12/12/09)
FG Made	1, at Michigan St. (11/22/09)
3Pt Made	None
FT Made	None
	Career Highs
Points	2, twice (M.R. 11/22/09)
Rebounds	1, six times (M.R. 12/19/09)
Assists	1, Toledo (12/12/09)

1, at Michigan St. (11/22/09

2, Detroit (1/8/09

FG Made

3Pt Made FT Made



# #15 ERIK BUGGS

#### Guard \* Sophomore \* 5'10" Memphis, Tenn./ Mitchell

- Appeared in six of season's first seven games, making one start, before announcing intention to sit out remainder of season in anticipation of applying for Medical Hardship Waiver due to injury - Started win over Arkansas-Fort Smith 11/29, registering three points, three rebounds and three assists

- Handed out season-best four assists vs. Troy 11/28

- Scored season-high five points against IU-South Bend 11/19

	Season Highs
Points	5, IUSB (11/19/09)
Rebounds	3, vs. ArkFort Smith (11/29/09)
Assists	4, vs. Troy (11/28/09)
FG Made	1, three times (M.R. 11/29/09)
3Pt Made	1, vs. ArkFort Smith (11/29/09)
FT Made	3, IUSB (11/19/09)
	Career Highs

	Carcer ringins
Points	16, vs. San Diego (11/21/08)
Rebounds	7, Milwaukee (1/22/09)
Assists	8, at UCF (12/22/08)
FG Made	6, three times (M.R. 1/22/09)
3Pt Made	3, vs. San Diego (11/21/08)
FT Made	4, UCF (11/18/08)

#### 2009-2010 Valparaiso Men's Basketball Valparaiso Combined Team Statistics (as of Jan 20, 2010) All games

RECORD:	OVERALL	HOME	AWAY	NEUTRAL
ALL GAMES	8-11	6-1	1-9	1-1
CONFERENCE	3-4	3-1	0-3	0-0
NON-CONFERENCE	5-7	3-0	1-6	1-1

					Total		3-Poir	nt	F-Thro	w	l	Rebou	nds									
##	Player	gp-gs	min	avg	fg-fga	fg%	3fg-fga	3fg%	ft-fta	ft%	off	def	tot	avg	pf	dq	а	to	blk	stl	pts	avg
32	WOOD, Brandon	19-18	598	31.5	125-258	.484	41-91	.451	69-87	.793	18	75	93	4.9	40	2	43	54	2	19	360	18.9
04	JOHNSON, Cory	19-19	556	29.3	110-193	.570	8-14	.571	71-108	.657	45	73	118	6.2	48	2	21	46	14	24	299	15.7
10	McPHERSON, Brando	19-13	506	26.6	70-156	.449	33-75	.440	37-43	.860	4	26	30	1.6	53	1	47	36	2	13	210	11.1
14	LITTLE, Howard	19-12	434	22.8	44-96	.458	5-27	.185	15-31	.484	31	45	76	4.0	46	3	31	24	4	25	108	5.7
01	ROGERS, Michael	19-9	377	19.8	38-92	.413	18-46	.391	11-16	.688	19	26	45	2.4	26	0	17	28	4	11	105	5.5
45	BROEKHOFF, Ryan	19-6	253	13.3	36-77	.468	19-48	.396	9-12	.750	17	32	49	2.6	21	0	19	14	7	8	100	5.3
23	KENNEY, Matt	19-5	347	18.3	23-62	.371	9-32	.281	14-20	.700	8	24	32	1.7	34	0	42	15	3	16	69	3.6
20	KURTH, Tommy	18-11	364	20.2	11-31	.355	8-25	.320	8-15	.533	1	34	35	1.9	28	0	32	17	1	17	38	2.1
15	BUGGS, Erik	6-1	80	13.3	3-5	.600	1-3	.333	3-4	.750	0	7	7	1.2	15	2	13	10	0	4	10	1.7
05	WITT, Cameron	17-1	159	9.4	12-36	.333	0-1	.000	0-1	.000	7	20	27	1.6	42	2	9	17	3	1	24	1.4
42	MILOSEVIC, Milos	11-0	73	6.6	6-14	.429	0-1	.000	1-2	.500	2	9	11	1.0	15	0	3	4	1	1	13	1.2
33	HALVORSEN, Chris	9-0	40	4.4	3-4	.750	0-0	.000	3-7	.429	1	5	6	0.7	4	0	5	4	0	1	9	1.0
11	SHELTON, Nick	7-0	13	1.9	1-1	1.000	0-0	.000	0-1	.000	1	0	1	0.1	0	0	1	3	0	1	2	0.3
	Team										30	33	63		1			5				
	Total	19	3800		482-1025	.470	142-363	.391	241-347	.695	184	409	593	31.2	373	12	283	277	41	141	1347	70.9
	Opponents	19	3800		470-1027	.458	126-350	.360	316-464	.681	222	410	632	33.3	318	-	254	269	68	135	1384	72.8

TEAM STATISTICS	VALPO	OPP		Date	Opponent		Score	Att.
SCORING	1347	1384	_	11/13/09	at Ball State	L	78-88	4175
Points per game	70.9	72.8		11/15/09	at #6/4 North Carolina	L	77-88	17020
Scoring margin	-1.9	-		11/19/09	IU-SOUTH BEND	W	78-56	2468
FIELD GOALS-ATT	482-1025	470-1027	!	11/22/09	at #2/2 Michigan State	L	60-90	14759
Field goal pct	.470	.458	!	11/27/09	at Georgia Southern	W	97-89	1587
3 POINT FG-ATT	142-363	126-350	!	11/28/09	vs Troy	L	64-80	598
3-point FG pct	.391	.360	!	11/29/09	vs Arkansas-Fort Smith	W	86-74	564
3-pt FG made per game	7.5	6.6	*	12/05/09	at #23/20 Butler	L	67-84	6125
FREE THROWS-ATT	241-347	316-464		12/09/09	at #5/5 Purdue	L	62-86	14034
Free throw pct	.695	.681		12/12/09	TOLEDO	W	81-49	3278
F-Throws made per game	12.7	16.6		12/19/09	CONCORDIA (WIS.)	W	83-57	2423
REBOUNDS	593	632		12/22/09	at IPFW	L	72-75	1891
Rebounds per game	31.2	33.3		12/27/09	at Akron	L	57-77	2825
Rebounding margin	-2.1	-	*	12/31/09	MILWAUKEE	W	55-54	2388
ASSISTS	283	254	*	01/02/10	GREEN BAY	L	58-64	2762
Assists per game	14.9	13.4	*	01/08/10	at Detroit	L	67-77	2277
TURNOVERS	277	269	*	01/10/10	at Wright State	L	57-59	4526
Turnovers per game	14.6	14.2	*	01/14/10	YOUNGSTOWN STATE	W	70-66	2489
Turnover margin	-0.4	-	*	01/16/10	CLEVELAND STATE	W	78-71	2377
Assist/turnover ratio	1.0	0.9						
STEALS	141	135	!:	= Legends Cl	assic (Host sites/Statesboro, Ga.)			
Steals per game	7.4	7.1	*	= Conference	ame			
BLOCKS	41	68			•			
Blocks per game	2.2	3.6						
ATTENDANCE	18185	70381						
Home games-Avg/Game	7-2598	10-6922						
Neutral site-Avg/Game	-	2-581						

Score by Periods	1st	2nd	Totals
Valparaiso	645	702	1347
Opponents	636	748	1384

## 2009-2010 Valparaiso Men's Basketball Valparaiso Combined Team Statistics (as of Jan 20, 2010) Conference games

RECORD:	OVERALL	HOME	AWAY	NEUTRAL
ALL GAMES	3-4	3-1	0-3	0-0
CONFERENCE	3-4	3-1	0-3	0-0
NON-CONFERENCE	0-0	0-0	0-0	0-0

					Total		3-Poi	nt	F-Thro	w	l	Rebou	nds									
##	Player	gp-gs	min	avg	fg-fga	fg%	3fg-fga	3fg%	ft-fta	ft%	off	def	tot	avg	pf	dq	а	to	blk	stl	pts	avg
04	JOHNSON, Cory	7-7	220	31.4	36-65	.554	8-10	.800	29-40	.725	10	30	40	5.7	20	1	7	18	5	6	109	15.6
32	WOOD, Brandon	7-7	230	32.9	34-78	.436	12-23	.522	23-25	.920	3	28	31	4.4	18	2	21	21	0	6	103	14.7
10	McPHERSON, Brando	7-4	180	25.7	26-55	.473	8-20	.400	8-9	.889	2	5	7	1.0	18	0	16	14	1	7	68	9.7
14	LITTLE, Howard	7-3	149	21.3	20-34	.588	0-7	.000	6-14	.429	13	12	25	3.6	14	1	12	7	1	7	46	6.6
01	ROGERS, Michael	7-6	188	26.9	17-43	.395	9-19	.474	2-4	.500	9	9	18	2.6	12	0	6	14	3	2	45	6.4
45	BROEKHOFF, Ryan	7-1	89	12.7	11-23	.478	4-14	.286	0-0	.000	7	15	22	3.1	9	0	5	7	4	3	26	3.7
20	KURTH, Tommy	7-6	162	23.1	6-13	.462	4-10	.400	6-9	.667	0	16	16	2.3	11	0	15	8	0	4	22	3.1
23	KENNEY, Matt	7-1	126	18.0	8-25	.320	5-15	.333	0-2	.000	1	8	9	1.3	14	0	13	9	3	4	21	3.0
05	WITT, Cameron	5-0	43	8.6	5-10	.500	0-0	.000	0-1	.000	5	8	13	2.6	6	0	0	4	1	0	10	2.0
42	MILOSEVIC, Milos	2-0	11	5.5	1-3	.333	0-0	.000	0-0	.000	1	1	2	1.0	2	0	0	2	0	0	2	1.0
33	HALVORSEN, Chris	1-0	2	2.0	0-0	.000	0-0	.000	0-0	.000	0	0	0	0.0	0	0	0	0	0	1	0	0.0
	Team										11	14	25					1				
	Total	7	1400		164-349	.470	50-118	.424	74-104	.712	62	146	208	29.7	124	4	95	105	18	40	452	64.6
	Opponents	7	1400		158-367	.431	48-149	.322	111-157	.707	88	136	224	32.0	102	-	81	89	23	55	475	67.9

Points per game         64.6         67.9           Scoring margin         -3.3         -           FIELD GOALS-ATT         164-349         158-367           Field goal pct         .470         .431           3 POINT FG-ATT         50-118         48-149           3-point FG pct         .424         .322           3-pt FG made per game         7.1         6.9           FREE THROWS-ATT         74-104         111-157           Free throw pct         .712         .707           F-Throws made per game         10.6         15.9           REBOUNDS         208         224           Rebounds per game         29.7         32.0           Rebounding margin         -2.3         -           ASSISTS         95         81           Assists per game         13.6         11.6           TURNOVERS         105         89           Turnover margin         -2.3         -           Assist/turnover ratio         0.9         0.9           STEALS         40         55           Steals per game         5.7         7.9           BLOCKS         18         23           Blocks per game         2.6	TEAM STATISTICS			VALPO	OPP
Scoring margin         -3.3         -           FIELD GOALS-ATT         164-349         158-367           Field goal pct         .470         .431           3 POINT FG-ATT         50-118         48-149           3-point FG pct         .424         .322           3-pt FG made per game         7.1         6.9           FREE THROWS-ATT         74-104         111-157           Free throw pct         .712         .707           F-Throws made per game         10.6         15.9           REBOUNDS         208         224           Rebounds per game         29.7         32.0           Rebounding margin         -2.3         -           ASSISTS         95         81           Assists per game         13.6         11.6           TURNOVERS         105         89           Turnover margin         -2.3         -           Assist/turnover ratio         0.9         0.9           Steals per game         5.7         7.9           BLOCKS         18         23           Blocks per game         2.6         3.3           ATTENDANCE         10016         12928           Home games-Avg/Game <td< td=""><td>SCORING</td><td></td><td></td><td>452</td><td>475</td></td<>	SCORING			452	475
FIELD GOALS-ATT       164-349       158-367         Field goal pct       .470       .431         3 POINT FG-ATT       50-118       48-149         3-point FG pct       .424       .322         3-pt FG made per game       7.1       6.9         FREE THROWS-ATT       74-104       111-157         Free throw pct       .712       .707         F-Throws made per game       10.6       15.9         REBOUNDS       208       224         Rebounds per game       29.7       32.0         Rebounding margin       -2.3       -         ASSISTS       95       81         Assists per game       13.6       11.6         TURNOVERS       105       89         Turnover margin       -2.3       -         Assist/turnover ratio       0.9       0.9         STEALS       40       55         Steals per game       5.7       7.9         BLOCKS       18       23         Blocks per game       2.6       3.3         ATTENDANCE       10016       12928         Home games-Avg/Game       -0-0         Score by Periods       1st       2nd	Points per game			64.6	67.9
Field goal pct       .470       .431         3 POINT FG-ATT       50-118       48-149         3-point FG pct       .424       .322         3-pt FG made per game       7.1       6.9         FREE THROWS-ATT       74-104       111-157         Free throw pct       .712       .707         F-Throws made per game       10.6       15.9         REBOUNDS       208       224         Rebounds per game       29.7       32.0         Rebounding margin       -2.3       -         ASSISTS       95       81         Assists per game       13.6       11.6         TURNOVERS       105       89         Turnovers per game       15.0       12.7         Turnover margin       -2.3       -         Assist/turnover ratio       0.9       0.9         STEALS       40       55         Steals per game       5.7       7.9         BLOCKS       18       23         Blocks per game       2.6       3.3         ATTENDANCE       10016       12928         Home games-Avg/Game       -0-0         Score by Periods       1st       2nd         Val	Scoring margin			-3.3	-
3 POINT FG-ATT       50-118       48-149         3-point FG pct       .424       .322         3-pt FG made per game       7.1       6.9         FREE THROWS-ATT       74-104       111-157         Free throw pct       .712       .707         F-Throws made per game       10.6       15.9         REBOUNDS       208       224         Rebounds per game       29.7       32.0         Rebounding margin       -2.3       -         ASSISTS       95       81         Assists per game       13.6       11.6         TURNOVERS       105       89         Turnovers per game       15.0       12.7         Turnover margin       -2.3       -         Assist/turnover ratio       0.9       0.9         STEALS       40       55         Steals per game       5.7       7.9         BLOCKS       18       23         Blocks per game       2.6       3.3         ATTENDANCE       10016       12928         Home games-Avg/Game       -       0-0         Score by Periods       1st       2nd       Totals         Valparaiso       233       219	FIELD GOALS-ATT			164-349	158-367
3-point FG pct       .424       .322         3-pt FG made per game       7.1       6.9         FREE THROWS-ATT       74-104       111-157         Free throw pct       .712       .707         F-Throws made per game       10.6       15.9         REBOUNDS       208       224         Rebounds per game       29.7       32.0         Rebounding margin       -2.3       -         ASSISTS       95       81         Assists per game       13.6       11.6         TURNOVERS       105       89         Turnovers per game       15.0       12.7         Turnover margin       -2.3       -         Assist/turnover ratio       0.9       0.9         STEALS       40       55         Steals per game       5.7       7.9         BLOCKS       18       23         Blocks per game       2.6       3.3         ATTENDANCE       10016       12928         Home games-Avg/Game       -       0-0         Score by Periods       1st       2nd       Totals         Valparaiso       233       219       452	Field goal pct			.470	.431
3-pt FG made per game       7.1       6.9         FREE THROWS-ATT       74-104       111-157         Free throw pct       .712       .707         F-Throws made per game       10.6       15.9         REBOUNDS       208       224         Rebounds per game       29.7       32.0         Rebounding margin       -2.3       -         ASSISTS       95       81         Assists per game       13.6       11.6         TURNOVERS       105       89         Turnovers per game       15.0       12.7         Turnover margin       -2.3       -         Assist/turnover ratio       0.9       0.9         STEALS       40       55         Steals per game       5.7       7.9         BLOCKS       18       23         Blocks per game       2.6       3.3         ATTENDANCE       10016       12928         Home games-Avg/Game       -       0-0         Score by Periods       1st       2nd       Totals         Valparaiso       233       219       452	3 POINT FG-ATT			50-118	48-149
FREE THROWS-ATT       74-104       111-157         Free throw pct       .712       .707         F-Throws made per game       10.6       15.9         REBOUNDS       208       224         Rebounds per game       29.7       32.0         Rebounding margin       -2.3       -         ASSISTS       95       81         Assists per game       13.6       11.6         TURNOVERS       105       89         Turnovers per game       15.0       12.7         Turnover margin       -2.3       -         Assist/turnover ratio       0.9       0.9         STEALS       40       55         Steals per game       5.7       7.9         BLOCKS       18       23         Blocks per game       2.6       3.3         ATTENDANCE       10016       12928         Home games-Avg/Game       -       0-0         Score by Periods       1st       2nd       Totals         Valparaiso       233       219       452	3-point FG pct			.424	.322
Free throw pct       .712       .707         F-Throws made per game       10.6       15.9         REBOUNDS       208       224         Rebounds per game       29.7       32.0         Rebounding margin       -2.3       -         ASSISTS       95       81         Assists per game       13.6       11.6         TURNOVERS       105       89         Turnovers per game       15.0       12.7         Turnover margin       -2.3       -         Assist/turnover ratio       0.9       0.9         STEALS       40       55         Steals per game       5.7       7.9         BLOCKS       18       23         Blocks per game       2.6       3.3         ATTENDANCE       10016       12928         Home games-Avg/Game       -       0-0         Score by Periods       1st       2nd       Totals         Valparaiso       233       219       452	3-pt FG made per game	е		7.1	6.9
F-Throws made per game       10.6       15.9         REBOUNDS       208       224         Rebounds per game       29.7       32.0         Rebounding margin       -2.3       -         ASSISTS       95       81         Assists per game       13.6       11.6         TURNOVERS       105       89         Turnovers per game       15.0       12.7         Turnover margin       -2.3       -         Assist/turnover ratio       0.9       0.9         STEALS       40       55         Steals per game       5.7       7.9         BLOCKS       18       23         Blocks per game       2.6       3.3         ATTENDANCE       10016       12928         Home games-Avg/Game       4-2504       3-4309         Neutral site-Avg/Game       -       0-0         Score by Periods       1st       2nd       Totals         /alparaiso       233       219       452	FREE THROWS-ATT			74-104	111-157
REBOUNDS         208         224           Rebounds per game         29.7         32.0           Rebounding margin         -2.3         -           ASSISTS         95         81           Assists per game         13.6         11.6           TURNOVERS         105         89           Turnovers per game         15.0         12.7           Turnover margin         -2.3         -           Assist/turnover ratio         0.9         0.9           STEALS         40         55           Steals per game         5.7         7.9           BLOCKS         18         23           Blocks per game         2.6         3.3           ATTENDANCE         10016         12928           Home games-Avg/Game         4-2504         3-4309           Neutral site-Avg/Game         -         0-0           Score by Periods         1st         2nd         Totals           /alparaiso         233         219         452	Free throw pct			.712	.707
Rebounds per game         29.7         32.0           Rebounding margin         -2.3         -           ASSISTS         95         81           Assists per game         13.6         11.6           TURNOVERS         105         89           Turnovers per game         15.0         12.7           Turnover margin         -2.3         -           Assist/turnover ratio         0.9         0.9           STEALS         40         55           Steals per game         5.7         7.9           BLOCKS         18         23           Blocks per game         2.6         3.3           ATTENDANCE         10016         12928           Home games-Avg/Game         4-2504         3-4309           Neutral site-Avg/Game         -         0-0           Score by Periods         1st         2nd         Totals           /alparaiso         233         219         452	F-Throws made per gai	me		10.6	15.9
Rebounding margin         -2.3         -           ASSISTS         95         81           Assists per game         13.6         11.6           TURNOVERS         105         89           Turnovers per game         15.0         12.7           Turnover margin         -2.3         -           Assist/turnover ratio         0.9         0.9           STEALS         40         55           Steals per game         5.7         7.9           BLOCKS         18         23           Blocks per game         2.6         3.3           ATTENDANCE         10016         12928           Home games-Avg/Game         4-2504         3-4309           Neutral site-Avg/Game         -         0-0           Score by Periods         1st         2nd         Totals           /alparaiso         233         219         452	REBOUNDS			208	224
ASSISTS       95       81         Assists per game       13.6       11.6         TURNOVERS       105       89         Turnovers per game       15.0       12.7         Turnover margin       -2.3       -         Assist/turnover ratio       0.9       0.9         STEALS       40       55         Steals per game       5.7       7.9         BLOCKS       18       23         Blocks per game       2.6       3.3         ATTENDANCE       10016       12928         Home games-Avg/Game       4-2504       3-4309         Neutral site-Avg/Game       -       0-0         Score by Periods       1st       2nd       Totals         /alparaiso       233       219       452	Rebounds per game			29.7	32.0
Assists per game       13.6       11.6         TURNOVERS       105       89         Turnovers per game       15.0       12.7         Turnover margin       -2.3       -         Assist/turnover ratio       0.9       0.9         STEALS       40       55         Steals per game       5.7       7.9         BLOCKS       18       23         Blocks per game       2.6       3.3         ATTENDANCE       10016       12928         Home games-Avg/Game       -       0-0         Score by Periods       1st       2nd       Totals         Valparaiso       233       219       452	Rebounding margin			-2.3	-
TURNOVERS         105         89           Turnovers per game         15.0         12.7           Turnover margin         -2.3         -           Assist/turnover ratio         0.9         0.9           STEALS         40         55           Steals per game         5.7         7.9           BLOCKS         18         23           Blocks per game         2.6         3.3           ATTENDANCE         10016         12928           Home games-Avg/Game         4-2504         3-4309           Neutral site-Avg/Game         -         0-0           Score by Periods         1st         2nd         Totals           /alparaiso         233         219         452	ASSISTS			95	81
Turnovers per game         15.0         12.7           Turnover margin         -2.3         -           Assist/turnover ratio         0.9         0.9           STEALS         40         55           Steals per game         5.7         7.9           BLOCKS         18         23           Blocks per game         2.6         3.3           ATTENDANCE         10016         12928           Home games-Avg/Game         4-2504         3-4309           Neutral site-Avg/Game         -         0-0           Score by Periods         1st         2nd         Totals           /alparaiso         233         219         452	Assists per game			13.6	11.6
Turnover margin         -2.3         -           Assist/turnover ratio         0.9         0.9           STEALS         40         55           Steals per game         5.7         7.9           BLOCKS         18         23           Blocks per game         2.6         3.3           ATTENDANCE         10016         12928           Home games-Avg/Game         4-2504         3-4309           Neutral site-Avg/Game         -         0-0           Score by Periods         1st         2nd         Totals           /alparaiso         233         219         452	TURNOVERS			105	89
Assist/turnover ratio         0.9         0.9           STEALS         40         55           Steals per game         5.7         7.9           BLOCKS         18         23           Blocks per game         2.6         3.3           ATTENDANCE         10016         12928           Home games-Avg/Game         4-2504         3-4309           Neutral site-Avg/Game         -         0-0           Score by Periods         1st         2nd         Totals           /alparaiso         233         219         452	Turnovers per game			15.0	12.7
STEALS         40         55           Steals per game         5.7         7.9           BLOCKS         18         23           Blocks per game         2.6         3.3           ATTENDANCE         10016         12928           Home games-Avg/Game         4-2504         3-4309           Neutral site-Avg/Game         -         0-0           Score by Periods         1st         2nd         Totals           /alparaiso         233         219         452	Turnover margin			-2.3	-
Steals per game         5.7         7.9           BLOCKS         18         23           Blocks per game         2.6         3.3           ATTENDANCE         10016         12928           Home games-Avg/Game         4-2504         3-4309           Neutral site-Avg/Game         -         0-0           Score by Periods         1st         2nd         Totals           /alparaiso         233         219         452	Assist/turnover ratio			0.9	0.9
BLOCKS         18         23           Blocks per game         2.6         3.3           ATTENDANCE         10016         12928           Home games-Avg/Game         4-2504         3-4309           Neutral site-Avg/Game         -         0-0           Score by Periods         1st         2nd         Totals           /alparaiso         233         219         452	STEALS				
Blocks per game2.63.3ATTENDANCE1001612928Home games-Avg/Game4-25043-4309Neutral site-Avg/Game-0-0Score by Periods1st2ndTotals/alparaiso233219452				••••	-
ATTENDANCE1001612928Home games-Avg/Game4-25043-4309Neutral site-Avg/Game-0-0Score by Periods1st2ndTotals/alparaiso233219452					
Home games-Avg/Game     4-2504     3-4309       Neutral site-Avg/Game     -     0-0       Score by Periods     1st     2nd     Totals       /alparaiso     233     219     452				2.6	3.3
Neutral site-Avg/Game     -     0-0       Score by Periods     1st     2nd     Totals       /alparaiso     233     219     452	ATTENDANCE				
Score by Periods 1st 2nd Totals Valparaiso 233 219 452		ne		4-2504	
Valparaiso 233 219 452	Neutral site-Avg/Game			-	0-0
	Score by Periods	1st	2nd	Totals	
Dpponents 200 275 475	Valparaiso	233	219	452	
	Opponents	200	275	475	

_	Date	Opponent		Score	Att.
*	12/05/09	at #23/20 Butler	L	67-84	6125
*	12/31/09	MILWAUKEE	W	55-54	2388
*	01/02/10	GREEN BAY	L	58-64	2762
*	01/08/10	at Detroit	L	67-77	2277
*	01/10/10	at Wright State	L	57-59	4526
*	01/14/10	YOUNGSTOWN STATE	W	70-66	2489
*	01/16/10	CLEVELAND STATE	W	78-71	2377

! = Legends Classic (Host sites/Statesboro, Ga.) \* = Conference game

#### Official Basketball Box Score -- Game Totals -- Final Statistics Cleveland State vs Valparaiso 01/16/10 1 p.m. at Valparaiso, Ind. (ARC)

#### Cleveland State 71 • 7-12, 3-4

			Total	3-Ptr		Rel	ooun	ds							
##	Player		FG-FGA	FG-FGA	FT-FTA	Off	Def	Tot	PF	TP	Α	то	Blk	Stl	Min
44	POGUE, Aaron	f	0-0	0-0	0-0	0	0	0	4	0	1	1	0	0	9
03	HARMON, Trevon	g	6-15	4-8	4-4	1	5	6	2	20	1	1	0	2	30
05	MONTGOMERY, Jeremy	g	7-16	4-11	2-3	1	2	3	5	20	5	6	0	1	40-
30	COLE, Norris	g	5-15	0-4	4-6	2	3	5	2	14	2	3	1	4	39
32	BROWN, D'Aundray	g	5-11	0-1	0-0	6	4	10	3	10	1	2	0	2	37
01	WELLS, Anthony		1-2	0-0	0-0	1	0	1	1	2	1	0	0	0	11
04	ANDERSON, Kevin		0-0	0-0	1-2	1	0	1	0	1	0	0	0	0	2
20	WOODS, Charlie		0-0	0-0	0-0	0	0	0	2	0	0	0	0	0	5
23	CUNNINGHAM, Jared		1-5	0-2	0-0	0	3	3	1	2	0	0	0	3	20
33	KAMCZYC, Tim		1-2	0-0	0-0	2	1	3	0	2	0	0	0	0	7
	Team					3	1	4							
	Totals		26-66	8-26	11-15	17	19	36	20	71	11	13	1	12	200
3	FG % 1st Half: 11-32 34.4% FG % 1st Half: 4-14 28.6% FT % 1st Half: 2-4 50.0%	2r	nd half: 4	-34 44. -12 33.3 -11 81.8	3% Gar	me:	26-66 8-26 11-15	3	9.4% 0.8% 3.3%						Deadball ebounds 2

#### Valparaiso 78 • 8-11, 3-4

			Total	3-Ptr		Re	boun	ds							
##	Player		FG-FGA	FG-FGA	FT-FTA	Off	Def	Tot	PF	TP	Α	то	Blk	Stl	Min
04	JOHNSON, Cory	f	4-7	2-3	5-10	1	6	7	3	15	0	2	2	1	33
01	ROGERS, Michael	g	0-3	0-1	1-2	2	1	3	0	1	1	3	0	0	17
10	McPHERSON, Brandon	g	8-11	2-4	3-3	0	0	0	2	21	2	3	0	1	29
20	KURTH, Tommy	g	1-4	1-4	0-1	0	3	3	2	3	5	2	0	0	33
32	WOOD, Brandon	g	6-12	2-5	3-4	0	4	4	1	17	2	0	0	0	34
05	WITT, Cameron		1-2	0-0	0-0	1	1	2	0	2	0	1	0	0	6
14	LITTLE, Howard		3-4	0-0	0-0	2	1	3	2	6	5	1	0	0	17
23	KENNEY, Matt		0-0	0-0	0-2	0	1	1	0	0	2	0	0	0	8
45	BROEKHOFF, Ryan		6-8	1-3	0-0	2	6	8	2	13	3	4	3	1	23
	Team					1	2	3							
	Totals		29-51	8-20	12-22	9	25	34	12	78	20	16	5	3	200
3	FG % 1st Half:15-2755.6%FG % 1st Half:5-1145.5%FT % 1st Half:3-650.0%	2r	nd half: 3	-24 58.3 3-9 33.3 -16 56.3	3% Gar	me:	29-51 8-20 12-22	4	6.9% 0.0% 4.5%						Deadball ebounds 4

Officials: Todd Williams, Dan Fouser, Jeff Spedoske Technical fouls: Cleveland State-None. Valparaiso-None. Attendance: 2377

Score by periods	1st	2nd	Total
Cleveland State	28	43	71
Valparaiso	38	40	78

Last FG - CSU 2nd-00:13, VALPO 2nd-01:17. Largest lead - CSU by 3 1st-14:58, VALPO by 12 1st-04:41.

	In	Off	2nd	Fast	
Points	Paint	T/O	Chance	Break	Bench
CSU	22	20	15	6	7
VALPO	34	14	10	17	21

Score tied - 5 times. Lead changed - 4 times.

#### Official Basketball Box Score -- Game Totals -- Final Statistics Youngstown State vs Valparaiso 01/14/10 7:05 p.m. at Valparaiso, Ind. (ARC)

#### Youngstown State 66 • 7-9, 2-5

			Total	3-Ptr		Rel	boun	ds							
##	Player		FG-FGA	FG-FGA	FT-FTA	Off	Def	Tot	PF	TP	А	то	Blk	Stl	Min
05	MARTIN, Sirlester	f	4-12	0-4	2-4	3	7	10	0	10	1	2	2	0	37
42	BLOCKER, Dallas	f	1-5	0-0	0-0	2	1	3	1	2	0	1	2	0	16
01	MAYS, DeAndre	g	6-15	2-7	7-10	1	2	3	1	21	2	3	1	1	35
04	COOKSEY, Vance	g	2-4	2-4	1-2	0	4	4	2	7	3	1	0	0	27
14	BRIGHT, Kelvin	g	3-7	0-2	1-4	1	1	2	3	7	1	2	0	1	21
20	WARD, Ashen		1-3	1-3	0-0	0	3	3	1	3	0	1	0	0	13
21	REBILLOT, Zack		0-0	0-0	0-0	1	0	1	2	0	1	1	0	0	8
33	BOUDLER, Dan		2-3	0-0	1-2	2	0	2	1	5	0	0	0	1	19
44	SULSKIS, Vytas		3-8	2-5	3-4	4	3	7	2	11	1	2	2	0	24
	Team					4	0	4							
	Totals		22-57	7-25	15-26	18	21	39	13	66	9	13	7	3	200
	FG % 1st Half: 3-11	27.3% 2r	nd half: 4	-28 39.3 -14 28.6 -18 61.7	6% Gai	me:	22-57 7-25 15-26	2	8.6% 8.0% 7.7%						Deadball ebounds 4,2

#### Valparaiso 70 • 7-11, 2-4

			Total	3-Ptr		Re	boun	ds							
##	Player		FG-FGA	FG-FGA	FT-FTA	Off	Def	Tot	PF	TP	Α	то	Blk	Stl	Min
04	JOHNSON, Cory	f	4-11	1-2	1-2	1	5	6	1	10	2	3	0	1	33
01	ROGERS, Michael	g	2-7	0-1	0-0	4	2	6	1	4	0	0	2	1	28
10	McPHERSON, Brandon	g	9-16	4-6	0-0	0	3	3	3	22	2	0	0	3	32
20	KURTH, Tommy	g	0-1	0-1	3-4	0	3	3	2	3	1	2	0	2	24
32	WOOD, Brandon	g	6-13	2-4	6-6	2	4	6	3	20	6	4	0	0	35
05	WITT, Cameron		1-2	0-0	0-0	0	1	1	4	2	0	0	0	0	6
14	LITTLE, Howard		2-4	0-1	2-4	1	0	1	1	6	0	0	0	0	20
23	KENNEY, Matt		0-2	0-1	0-0	0	0	0	1	0	0	0	1	0	7
45	BROEKHOFF, Ryan		1-2	1-2	0-0	2	3	5	1	3	1	1	0	0	15
	Team					1	3	4							
	Totals		25-58	8-18	12-16	11	24	35	17	70	12	10	3	7	200
	FG % 1st Half: 16-31 51.6% FG % 1st Half: 5-10 50.0% FT % 1st Half: 4-4 100.0%	2r	nd half: 3	27 33.3 -8 37.5 -12 66.7	5% Gar	ne:	25-58 8-18 12-16	4	3.1% 4.4% 5.0%					_	Deadball Rebounds 3

Officials: Mike Foote, Kyle Ingram, Jerry Sauder

Technical fouls: Youngstown State-None. Valparaiso-None. Attendance: 2489

Score by periods	1st	2nd	Total
Youngstown State	29	37	66
Valparaiso	41	29	70

Last FG - YSU 2nd-00:15, VALPO 2nd-02:08. Largest lead - YSU by 3 2nd-07:55, VALPO by 13 2nd-19:31.

	In	Off	2nd	Fast	
Points	Paint	T/O	Chance	Break	Bench
YSU	18	10	18	2	19
VALPO	30	13	7	8	11

Score tied - 3 times. Lead changed - 2 times.

#### 2009-2010 Valparaiso Men's Basketball Valparaiso Points-Rebounds-Assists (as of Jan 20, 2010) All games

				01	04	05	10	11	14	15
Opponent	Date	Score		ROGERS,MIC	JOHNSON,CO	WITT,CAMER	MCPHERSON,	SHELTON,NI	LITTLE,HOW	BUGGS,ERIK
at Ball State	11/13/09	78-88	L	6-2-1	21-9-0	0-1-1	11-3-6	DNP	10-3-0	0-0-1
at #6/4 North Carolina	11/15/09	77-88	L	0-1-2	7-5-4	0-1-4	20-2-0	DNP	2-4-0	0-0-0
IU-SOUTH BEND	11/19/09	78-56	W	4-6-0	16-12-1	0-0-0	25-1-2	0-0-0	11-4-2	5-2-3
at #2/2 Michigan State	11/22/09	60-90	L	4-4-1	16-2-1	0-0-0	9-2-3	2-0-0	2-6-3	DNP
at Georgia Southern	11/27/09	97-89	W	7-1-0	14-5-2	2-1-1	10-3-6	DNP	6-4-4	0-0-2
vs Troy	11/28/09	64-80	L	0-0-0	11-8-0	6-3-2	6-1-3	0-0-0	2-2-0	2-2-4
vs Arkansas-Fort Smith	11/29/09	86-74	W	9-1-1	26-9-2	2-0-0	18-2-4	DNP	10-5-3	3-3-3
at #23/20 Butler	12/05/09	67-84	L	12-2-2	17-5-2	DNP	6-2-3	DNP	14-2-3	DNP
at #5/5 Purdue	12/09/09	62-86	L	7-2-1	11-4-2	0-2-0	4-0-1	0-0-0	1-3-0	DNP
TOLEDO	12/12/09	81-49	W	9-3-1	15-9-1	2-2-1	15-1-3	0-0-1	5-3-0	DNP
CONCORDIA (WIS.)	12/19/09	83-57	W	11-5-3	20-5-1	2-2-0	8-5-1	0-1-0	2-6-5	DNP
at IPFW	12/22/09	72-75	L	2-1-0	22-8-0	0-1-0	8-1-2	DNP	5-7-0	DNP
at Akron	12/27/09	57-77	L	1-1-1	11-2-0	0-1-0	8-2-0	0-0-0	6-4-2	DNP
MILWAUKEE	12/31/09	55-54	W	8-2-1	5-5-0	2-5-0	3-0-3	DNP	2-4-0	DNP
GREEN BAY	01/02/10	58-64	L	3-1-1	14-3-0	4-4-0	7-1-4	DNP	10-5-1	DNP
at Detroit	01/08/10	67-77	L	5-3-1	31-5-2	DNP	2-0-1	DNP	6-7-2	DNP
at Wright State	01/10/10	57-59	L	12-1-0	17-9-1	0-1-0	7-1-1	DNP	2-3-1	DNP
YOUNGSTOWN STATE	01/14/10	70-66	W	4-6-0	10-6-2	2-1-0	22-3-2	DNP	6-1-0	DNP
CLEVELAND STATE	01/16/10	78-71	W	1-3-1	15-7-0	2-2-0	21-0-2	DNP	6-3-5	DNP

				20	23	32	33	42	45
Opponent	Date	Score		KURTH,TOMM	KENNEY,MAT	WOOD, BRAND	HALVORSEN,	MILOSEVIC,	BROEKHOFF,
at Ball State	11/13/09	78-88	L	0-1-5	2-2-2	25-5-2	0-0-0	DNP	3-0-0
at #6/4 North Carolina	11/15/09	77-88	L	3-0-0	8-3-3	30-1-0	DNP	0-0-0	7-1-1
IU-SOUTH BEND	11/19/09	78-56	W	3-1-0	0-2-1	12-3-0	2-0-0	0-1-2	0-2-2
at #2/2 Michigan State	11/22/09	60-90	L	0-1-1	0-2-2	24-2-0	0-2-0	0-1-0	3-1-1
at Georgia Southern	11/27/09	97-89	W	0-0-0	2-1-2	39-9-3	DNP	3-2-1	14-5-2
vs Troy	11/28/09	64-80	L	0-2-2	11-0-2	19-4-0	1-0-2	4-3-0	2-2-1
vs Arkansas-Fort Smith	11/29/09	86-74	W	DNP	2-3-7	12-7-3	DNP	2-1-0	2-1-1
at #23/20 Butler	12/05/09	67-84	L	6-1-2	3-1-0	7-1-2	0-0-0	0-2-0	2-2-0
at #5/5 Purdue	12/09/09	62-86	L	3-0-2	9-3-2	21-9-1	1-2-0	0-0-0	5-2-0
TOLEDO	12/12/09	81-49	W	4-4-2	5-3-2	13-5-6	4-0-1	0-1-0	9-2-0
CONCORDIA (WIS.)	12/19/09	83-57	W	0-3-4	0-1-4	21-6-6	0-2-2	2-0-0	17-8-1
at IPFW	12/22/09	72-75	L	3-6-1	2-2-1	23-6-1	DNP	DNP	7-2-4
at Akron	12/27/09	57-77	L	0-1-0	7-1-1	18-5-0	1-0-0	DNP	5-1-1
MILWAUKEE	12/31/09	55-54	W	0-2-2	10-2-2	22-5-2	DNP	DNP	3-0-0
GREEN BAY	01/02/10	58-64	L	2-1-1	0-0-2	18-8-1	DNP	DNP	0-3-0
at Detroit	01/08/10	67-77	L	3-4-1	5-2-4	13-2-3	DNP	2-0-0	0-2-0
at Wright State	01/10/10	57-59	L	5-2-3	3-3-3	6-5-5	DNP	DNP	5-2-1
YOUNGSTOWN STATE	01/14/10	70-66	W	3-3-1	0-0-0	20-6-6	DNP	DNP	3-5-1
CLEVELAND STATE	01/16/10	78-71	W	3-3-5	0-1-2	17-4-2	DNP	DNP	13-8-3